PROPOSING AN AGILE STRATEGY FOR A STEEL INDUSTRY SUPPLY CHAIN THROUGH THE INTEGRATION OF BALANCE SCORECARD AND INTERPRETIVE STRUCTURAL MODELING

Ali TIZROO¹, Ahmad ESMAEILI², Ehsan KHAKSAR³, Jonas ŠAPARAUSKAS⁴, Mohammad Mahdi MOZAFFARI⁵

 ^{1,3}Department of Management, Faculty of Literature and Human Sciences, Hormozgan University, Bandar Abbas, Iran
²Department of Industrial Management, Faculty of Accounting and Management, Allameh Tabataba'i University, 14348-63111 Tehran, Iran
⁴Department of Construction Technology and Management, Vilnius Gediminas Technical University, Saulètekio al. 11, 10223 Vilnius, Lithuania
⁵Faculty of Social Sciences, Imam Khomeini International University, Ghazvin, Iran
E-mails: ¹tizrooali@yahoo.com; ²Ahmet.ismaeili@gmail.com; ³ehsankhaksar10@gmail.com;
⁴Jonas.Saparauskas@vgtu.lt (corresponding author);⁵mozaffari@soc.ikiu.ac.ir

Received 15 May 2016; accepted 04 January 2017

Abstract. The internal and external environment of all organizations challenges them adapt to the best practices and reconsider their relationship throughout the supply chain. In this paper, the authors have tried to propose an agile strategy for the supply chain of a steel company, which ranks 3rd in Iran in Gross Sale with 16,000 employees, in order to respond quickly to ever-changing needs. To do this, through the literature review the framework of balanced scorecard was utilized to structure agility factors in the supply chain of the steel industry. Then the experts were interviewed to reconcile on the factors identified. Utilizing 24 questionnaires by the use of Interpretive Structural Modeling framework, the relationship and sequence of factors were obtained from experts. The final model developed in the paper presents the agility factors for the steel industry supply chain. Also, these factors are grouped within the four perspectives of the BSC to better enhance the results and pursue action. The ISM method identifies the priority of each factor which provides a better understanding of the underlying relationship of the factors for the managers to implement the strategies more reliably. The proposed model for strategy formulation can be utilized in strategy formulation problems over various types of supply chain.

Keyword: agility, steel industry, supply chain management, strategy formulation, balanced scorecard, Interpretive Structural Modeling.

JEL Classification: C63.

Introduction

Quick changes in the market are now more vivid than ever. Technology is developing and new products enter the market every day. Costumers' tastes undergo changes and the behavior of competitors is not predictable. In this environment, formulation of a strategy for the supply chain is a critical issue. Qrunfleh and Tarafdar (2013) defined supply chain strategy as a set of techniques used to integrate suppliers, wholesalers, production process and warehouses with the aim of producing goods with appropriate volume and price and distribution at the right time and right place in order to reduce chain costs and increase customer satisfaction. Not only delivering the right commodity in such a setting is the most important thing in order to achieve success in the market, but also it plays a key role in the survival of the business organizations (Agarwal *et al.* 2007). Due to aforementioned changes, the supply chain management practices are facing numerous challenges and traditional viewpoints in supply chain management have lost their effectiveness.

One of the most issues that can be addressed is agility and what comes next is the development of strategies fit for the supply chain management practices conforming to ever changing market and values (Teece *et al.* 1997). An agile SCM not only reacts to common alterations but also can react to the dramatic changes in the market, which hits for the first time. Also, the current market demand for customized products has increasingly displayed shorter life cycles for products (Ameri, Patil 2012). Therefore, it is believed that this agility is the needed characteristic for the future rivalry pressures of the company to acquire competitive advantages (Yusuf *et al.* 1999; Giachetti *et al.* 2003).

The critical importance of an agile SCM poses the question of proper tools and practices. One must develop strategies in line with agility characteristics for the supply chain. It should be noted that the selection of an agile supply chain is not the only question. One must assure the practices of this strategy is trustworthy? In this case, the need for balance scorecard to develop strategies with a glance at the status and targets is vivid. This paper intends to develop agility strategies for the supply chain. In this regard, one of the most compatible tools for strategy formulation is BSC. BSC is one of the most complete tools to develop strategy and performance evaluation, which entails most of performance and operation based criteria (Ravi, Shankar 2005). On the other hand, one of the limitations of BSC is the interconnectivity of the factors identified. To cover this weakness ISM method is utilized to discover the interrelationship of these factors (Agarwal et al. 2007). ISM is a mutual process in which a set of different and related elements is structuralized together in a systematic model (Dev et al. 2014). The methodology of ISM helps to establish order in a complex relationship between parts of a system (Agarwal et al. 2007). ISM could also prioritize the importance of the objectives set in BSC perspectives (Huang et al. 2005). This paper is targeted to distinguish the agility factors and measuring scales in the framework of the balanced scorecard in order to propose strategies for the steel industry. This integration of techniques not only categorizes the factors in the applicable perspectives of BSC but also can prioritize the importance and interconnectivity of the factors. This could help managers to apply the objectives in order of importance. For a better understanding of the techniques (Agility factors, BSC, ISM), a practical example of a real steel company is presented.

1. Literature review

The concepts of BSC, performance measurement factors and ISM technique is reviewed based on the literature. The definitions are presented in accordance with the aim of this study. What comes next is the review of the key concepts in the study.

1.1. Balanced scorecard

With an understanding of the limitations posed by the financial indices, and furthermore, the broadness of other aspects of the organizations like customers and innovation processes, Robert Kaplan and David Norton published a paper in 1992 introducing balanced scorecard as a new managerial tool to develop strategies and performance measurement indices (Kaplan, Norton 1992, 2001, 2005). Nowadays, the balanced scorecard is among the 15 most used managerial tools, with the least levels of error and the most efficiency. Studies show that some 70% of American companies use this tool and according to Cunha Callado and Jack (2015), it can be the most completed strategy development and performance measurement tool. BSC includes most of the items and elements at work in an organization (Bentes *et al.* 2012). The future standing point of a company is the core of the BSC activities (Ravi, Shankar 2005).

Kaplan and Norton (1996a) add that BSC changes the mission statement and strategies of an organization to an inclusive set of measuring scales, which in turn paves the way to a framework better for strategic management and management systems. In other words, the BSC is a trick to translate strategy into action and in fact, it is a framework to change the insight of a company or organization into a set of functional scale on four perspectives: financial, customers, internal processes and learning and growth. Within BSC, these four aspects are defined and analyzed to develop strategies (Kaplan, Norton 2000).

1.2. Agile supply chain

According to the dictionaries, the term agile means "the having a quick resourceful and adaptable character", "marked by ready ability to move with quick, easy grace", and "ability to think and understand quickly". Current state of art translates agility as an effective reaction to the changing and unpredictable environment to seize the opportunities and avoid threats with the aim of developing firms (Agarwal *et al.* 2007). Goldman *et al.* (1995) trace the roots of agility to the agile production, which Braunscheidel (2005) defines it as an increase in the functions of the originations to seize the moments. Furthermore, agility has been defined as an ability for an organization to react quickly to changes in demand, in both terms of variety and volume of the changes (Christopher 2000) or as permanent preparation to react and respond quickly to changes with an increase in the quality and simplification of the processes (Kisperska-Moron, Swierczek 2009). But in order to acquire competitive advantage in the changing environment of businesses, firms have to get in line with suppliers' and customers' needs and attract their cooperation to increase the level of agility, and to structure their own processes and functions (Christopher, Towill 2001).

Later on, the agile supply chain has gained tremendous interest within the industry and the academy (Chiang *et al.* 2012). An agile supply chain can be defined as the use of

market knowledge, to exploit the opportunities provided by the market, and responding rapidly to the changes (Mehralian *et al.* 2013).

Mason-Jones *et al.* (2000) define agile supply as using the market knowledge and the concept of the virtual company in order to utilize the beneficial opportunities in the ever-changing market. The literature review provides us with an extensive body of knowledge in the agile supply chain (Christopher 2000; Tolone 2000; Svensson 2001; Baker 2008; Agarwal *et al.* 2007). Svensson (2001) asserts that interchain trust can make a supply chain agile. Stratton and Warburton (2003) analyzed the inventory as a capacity to create an agile supply chain. Roh *et al.* (2014) worked on the sensitivity and responsiveness to the processes in the market. Swafford *et al.* (2006) analyzed the resiliency of agile supply chain. Very few of the studies have analyzed the critical success factors of the agile supply chain. Only, Power *et al.* (2001) investigated the main success factors for a supply chain in an inclusive manner.

1.3. Performance measurement in agile supply chain management

Van Hoek *et al.* (2001) tried to assess the agility capabilities in the supply chain. Besides identifying the necessary capabilities for an agile supply chain, they also provided audit procedures for evaluation and performance measurement. The summary of the factors throughout the literature is presented in Table 1.

The literature review reveals that there have been numerous studies taking into account the factors affecting supply chain performance. The contribution of this study is that it considers those factors with the strategies to achieve agility.

1.4. Interpretive structural modeling

Interpretive structural modeling was introduced and developed by Warfield (1974, 1976) as a methodology to understand and establish relationships among the complex parts of a system. It helps to figure out the internal relationship of variables and is an effective technique to analyze the effect of one variable on the others (Mishra, Sharma 2015). ISM can also prioritize the level of importance in the parts which can be utilized to better understand a designed model (Huang *et al.* 2005).

2. Process of developing the strategy

In order to develop the agile supply chain strategy (shown in Fig. 1), the first step is to identify the main success of an agile supply chain, second, these factors are structured within the dimensions of the balanced scorecard. Then the indices to evaluate these factors in terms of goals are developed to increase the level of applicability of strategies. Finally, using ISM techniques, the relationship and sequence of these factors are measured.

2.1. Critical success factors of agile supply chain

The result of the literature review is the factors, with the most popularity and conformity to the case being analyzed. These factors are summarized in Table 1.

A. Tizroo et al. Proposing an agile strategy for a steel industry supply chain through the integration ...

No.	Factors	Reference
1	Improving staff skills	Power <i>et al.</i> (2001), Gunasekaran (1999), Yusuf <i>et al.</i> (1999), Plonka (1997), Sherehiy <i>et al.</i> (2007)
2	Implement information technology	Qrunfleh, Tarafdar (2013), Lee <i>et al.</i> (2000), Agarwal <i>et al.</i> (2007), Bal <i>et al.</i> (1999), Swafford <i>et al.</i> (2008), Gunasekaran (1999), White <i>et al.</i> (2005), Christopher (2000), Liu <i>et al.</i> (2013)
3	Integration process	Khaleghinasab et al. (2014), Agarwal et al. (2007), Harrison et al. (1999), Van Hoek (2001), Carr, Pearson (1999), Khawaja (2004)
4	Responsibility	Braunscheidel, C. Sures (2009), Harrison <i>et al.</i> (1999), Agarwal <i>et al.</i> (2007), Christopher (2000), Christopher, Towill (2001), Agarwal, Shankar (2002), Van Hoek (2001), Yusuf <i>et al.</i> (2004), Swafford <i>et al.</i> (2008), Ambe (2010)
5	Collaborative planning	Agarwal, Shankar (2002), Agarwal <i>et al.</i> (2007), Anderson, Lee (1999), Lee <i>et al.</i> (1997), Van Hoek (2001), Harrison <i>et al.</i> (1999), Christopher, Jüttner (2000), Mentzer <i>et al.</i> (2000)
6	Flexibility	Aronsson <i>et al.</i> (2011), Swafford <i>et al.</i> (2006), Gosling <i>et al.</i> (2013), Christopher, Towill (2001), Gunasekaran <i>et al.</i> (2008), Swafford <i>et al.</i> (2008), Braunscheidel (2005), Mason-Jones <i>et al.</i> (2000), Giachetti <i>et al.</i> (2003), Gosling <i>et al.</i> (2010)
7	New product introduction	Agarwal <i>et al.</i> (2007), Van Hoek (2001), Swafford <i>et al.</i> (2006), Power <i>et al.</i> (2001), Braunscheidel (2005), Swafford <i>et al.</i> (2008), Baramichai (2007)
8	Fast delivery	Power <i>et al.</i> (2001), Agarwal <i>et al.</i> (2007), Van Hoek (2001), Swafford <i>et al.</i> (2008), Gunasekaran <i>et al.</i> (2008), Swafford (2003), Mason-Jones <i>et al.</i> (2000)
9	Cost reduction	Mason-Jones et al. (2000), Van Hoek (2001), Swafford (2003), Agarwal et al. (2007), Cooper, Slagmulder (1998)
10	Customer satisfaction	Khaleghinasab <i>et al.</i> (2014), Yeung (2008), Mason-Jones, Towill (1999), Agarwal <i>et al.</i> (2007), Power <i>et al.</i> (2001), Yusuf <i>et al.</i> (1999), Braunscheidel, C. Suresh (2009)
11	Improve quality of product	Agarwal et al. (2007), Mason-Jones et al. (2000), Gunasekaran, McGaughey (2003), Tari et al. (2007), Beamon, Ware (1998)

Table 1. Agility factors identified by authors through literature review




Fig. 1. Process of developing an agile supply chain strategy

2.2. Case introduction

Through literature review, the success factors of an agile supply chain are identified. Then through interviews with experts, these factors are reconciled with. Then they were structured within BSC as goals. Based on the interpretive structural model, a questionnaire was developed and distributed among the managers, experts, and industry officials. The sample employed in the research is the whole counting. In other words, all the accessible experts were contacted.

It should be noted that ZobAhan Company was selected as the a case. This company with the production rate of 550 thousand tons of steel and 2.2 million tons of iron per year is considered as the largest steel producer in Iran. Considering 16,000 workers, it can be categorized as a large company. This company ranks 3rd in Iran in Gross Sale.

2.2.1. BSC case analysis

Balanced scorecard (BSC) was developed by Kaplan and Norton (1996 a, b). BSC is now a popular tool, not only because it is a comprehensive and integrated performance measurement tool, but also it can be considered as a management system with the a new strategic approach (Fouladgar *et al.* 2011; Vukomanovic, Radujkovic 2013; Ng, Skitmore 2014). BSC offers a variety of performance indicators in four dimensions, financial, customer, internal business processes, and learning and growth (Bhagwat, Sharma 2007). What comes next is the list of indicators within each dimension developed by the researchers.

2.2.1.1. Financial perspective

Since this company is a public company, and gaining financial benefits are alongside with industrial advantages within the country, agility has to be defined in terms of very goals. To measure the benefits gained, 3 indicators are considered: return on the investment, the total price of the goods sold, and sales changes.

2.2.1.2. Customer perspective

There is a clear assertion on customer orientation in the company and the company tries to increase customer satisfaction through responding to the complaints, new product introduction, cost reduction, and quality products.

2.2.1.3. Internal processes pperspective

Internal processes are core to the agility of the operations in the company. Four objectives have been recognized, including delivery speed, flexibility, sensitivity and responsiveness to the market, and process integration.

As mentioned earlier, each of the four dimensions of the BSC is a part of a whole. The objectives and measures developed have been tested through literature analysis and experts' opinions. Each, in turn, creates the bed to obtain next. Internal processes and learning and growth perspective paves the way for customer perspective which ends in the financial benefits for the company.

A. Tizroo et al. Proposing an agile strategy for a steel industry supply chain through the integration ...

2.2.1.4. Learning and growth pperspective

Constant learning is the main goal asserted by the company. Hence, 3 strategic goals are in line with the concept: development of skills in staff, use of IT, and collaborative planning.

The BSC perspectives, objectives, and measures are listed in Figure 2. Also, the adapted studies for the measures are summarized in Table 2.

When the objectives are set, the next step will be determining the causal relations of the objectives within BSC (Kaplan, Norton 1996a). Kaplan and Norton (1996a) declare that that first step is to set the learning and growth perceptive objectives. Internal processes are the next to be set and to be gained. When the objectives in learning and growth perspective and internal processes are accessed, the way will be paved for the objectives in the customer perspective. And at last, the financial goals will be fulfilled (Kaplan, Norton 1996b). However, besides determining the sequence of four perspectives in BSC, the sequence of the objectives is essential as well (Kaplan, Norton 1996b). This study intends to use ISM as a tool to analyze the sequence of objectives.

2.2.2. ISM case analysis

A step by step description of the methodology is presented in the next subsections.

2.2.2.1. Determining the variables of proposed model

ISM begins with the recognition of variables related to a concept (Agarwal *et al.* 2007). For example, the variables of this paper are the success factors of an agile supply chain. These factors are structured in the framework of BSC not only to propose strategies but also to apply them in practice.

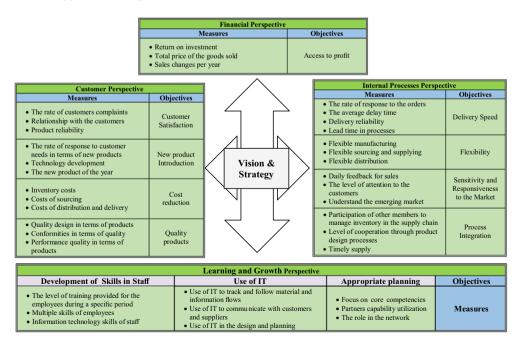


Fig. 2. Agility factors identified by authors through literature review

Perspectives and goals	Adapted studies	Measures				
	Financial					
	Kaplan, Norton (1996b)	Return on investment				
Access to profit	Kaplan, Norton (1996b)	Total price of the goods sold				
	Kaplan, Norton (1996b)	Sales changes				
	Customer					
	Yeung (2008)	The rate of customers complaints				
Customer	Yeung (2008)	Relationship with the customers				
satisfaction	Yeung (2008), Magretta (1998), Tan et al. (1998)	Product reliability				
New product	Baramichai (2007), Braunscheidel	The rate of response to customer needs in terms of new products				
Introduction	(2005), Swafford (2003)	Technology development				
		The new product development				
	Hausman (2003), Patil (2006), Ramdas, Spekman (2000)	Inventory costs				
Cost reduction	Hausman (2003)	Costs of sourcing				
	Patil (2006), Swafford (2003), Frohlich, Westbrook (2001)	Costs of distribution and delivery				
	Lau Antonio <i>et al.</i> (2007), Christopher, Towill (2001), Pall (1987)	Quality design in terms of products				
Quality products	Rosenzweig et al. (2003), Lau Antonio et al. (2007)	Conformities in terms of quality				
	Rosenzweig et al. (2003)	Performance quality in terms of products				
	Internal processes					
	Gillyard (2003), Yeung (2008), Power et al. (2001)	The rate of response to the orders				
	Gillyard (2003), Ray (2001)	The average delay time				
Delivery speed	Ghatari et al. (2013), Tseng et al. (2011), Agarwal et al. (2007),	Delivery reliability				
	Gillyard (2003), Simchi-Levi <i>et al.</i> (2003), Grenoble (1994)	Lead time in processes				
		Flexible manufacturing				
Flexibility	Swafford <i>et al.</i> (2006), Braunscheidel (2005), Swafford <i>et al.</i> (2008)	Flexible sourcing and supplying				
		Flexible distribution				
S		Daily feedback for sales				
Sensitivity and responsiveness to the market	Christopher (2000), Agarwal, Shankar (2002), Harrison <i>et al.</i> (1999)	The level of attention to the customers				
		Understand the emerging market				

Table 2. Adapted objectives and measures through literature review

A. Tizroo et al. Proposing an agile strategy for a steel industry supply chain through the integration ...

End	of	Table	2
-----	----	-------	---

Perspectives and goals	Adapted studies	Measures
	Financial	
D	Harrison <i>et al.</i> (1999), Braunscheidel	Participation of other members to manage inventory in the supply chain
Process integration	(2005), Agarwal, Shankar (2002), Christopher (2000), Van Hoek (2001)	Level of cooperation through product design processes
		Timely supply
	Learning and development	
	Harrison <i>et al.</i> (1999), Christopher (2000)	Focus on core competencies
Collaborative planning	Harrison <i>et al.</i> (1999), Christopher (2000)	Partners capability utilization
	Harrison <i>et al.</i> (1999), Christopher (2000)	The role in the network
		Use of IT to track and follow material and information flows
Use of IT	Swafford <i>et al.</i> (2008), Swafford (2003), Helo (2006), Gunasekaran <i>et al.</i> (2008)	Use of IT to communicate with customers and suppliers
		Use of IT in the design and planning
Development of	Yusuf et al. (1999)	The level of training provided for the employees during a specific period
skills in staff	Gunasekaran (1999), Yusuf et al. (1999)	Multiple skills of employees
	Gunasekaran (1999), Yusuf et al. (1999)	Information technology skills of staff

2.2.2.2. Structural self-interaction matrix (SSIM)

After the recognition of the variables, they are formed within structural self-interaction matrix. This is a matrix with the objectives in the first column. The dyadic relationship of the variables is shown in symbols (Ravi, Shankar 2005). These symbols include:

V: line agent (i) can lead to the column agent (j).

A: column agent (j) can lead to the line agent (i).

X: between line agent (i) and column agent (j) there is a mutual relationship. In other words, the agents can lead to each other.

O: there is no kind of relationship between these two agents (ij).

A questionnaire was designed and distributed among 30 managers and executive experts in the Esfahan steel company (ZobAhan Co.), of which 24 questionnaires were returned. Then the results of these questionnaires were presented to a group of 7 managers to check the conformity of the results. The final relation of the objectives was agreed on. The results are presented in Table 3.

No.	Variables	11	10	9	8	7	6	5	4	3	2
1	Development of skills in staff	V	V	V	V	V	V	Х	V	0	Х
2	Use of IT	V	V	V	V	0	V	Х	V	V	
3	Process integration	V	0	V	V	0	Х	Α	V		
4	Sensitivity and responsiveness to the market	V	V	0	Х	V	Х	А			
5	Collaborative planning	V	V	V	V	V	V				
6	Flexibility	0	V	0	Х	V					
7	New product introduction	0	V	Α	0						
8	Delivery speed	0	V	V							
9	Cost reduction	А	V								
10	Customer satisfaction	А									
11	Quality product										

Table 3. Matrix SSIM

2.2.2.3. Reachability matrix

Using the following rules, SSIM matrix symbols were altered to zeroes and ones, and the reachability matrix (Table 4) is achieved (Faisal *et al.* 2006).

- 1. If the blocks (i, j) in SSIM matrix contain the symbol V, the block related to it in the reachability matrix takes number 1 and the identical block, (i, j) takes 0.
- 2. If the blocks (i, j) in the SSIM matrix contains the symbol A, the related block in the reachability matrix takes zero and its identical block, (j, i) takes 1.
- 3. If the blocks (i, j) in the SSIM matrix contain the symbol X, the related block in the reachability matrix takes 1 and the identical block, (j, i) takes number 1.
- 4. If the blocks (i, j) in the SSIM matrix contain the symbol O, the related block in the reachability matrix takes zero and the identical block (j, i) takes number 1.

Row	Variables	1	2	3	4	5	6	7	8	9	10	11
1	Development of skills in staff	1	1	0	1	1	1	1	1	1	1	1
2	Use of IT	1	1	1	1	1	1	0	1	1	1	1
3	Process integration	0	0	1	1	0	1	0	1	1	0	1
4	Sensitivity and responsiveness to the market	0	0	0	1	0	1	1	1	0	1	1
5	Collaborative planning	1	1	1	1	1	1	1	1	1	1	1
6	Flexibility	0	0	1	1	0	1	1	1	0	1	0
7	New product introduction	0	0	0	0	0	0	1	0	0	1	0
8	Delivery speed	0	0	0	1	0	1	0	1	1	1	0
9	Cost reduction	0	0	0	0	0	0	1	0	1	1	0
10	Customer satisfaction	0	0	0	0	0	0	0	0	0	1	0
11	Quality products	0	0	0	0	0	0	0	0	1	1	1

Table 4. Reachability matrix

2.2.2.4. Adapting reachability matrix

When the first version of the reachability matrix is achieved, its internal adaptation has to be done. For example, if variable number 1 leads to variable number 2, and it leads to variable number 3, therefore the first variable has to lead to variable number 3 as well and if in the reachability matrix this was not possible, the matrix has to be corrected and relationships which have been ignored must be replaced. Several methods have been proposed for the adaptation of the matrix, but in this study mathematical rules have been applied to the adaptation of the reachability matrix. The reachability matrix is powered to the power of K+1 and K > -1. The empowerment of the matrix has to be based on the rule of Bolen (Huang *et al.* 2005). Accordingly:

The result of the adaptation can be seen in Table 5. In this table, numbers with the symbol "*" show that they have been zero in the reachability matrix and after adaptation, their value will be 1.

Row	Variables	1	2	3	4	5	6	7	8	9	10	11
1	Development of skills in staff	1	1	1*	1	1	1	1	1	1	1	1
2	Use of IT	1	1	1	1	1	1	1*	1	1	1	1
3	Process integration	0	0	1	1	0	1	1*	1	1	1*	1
4	Sensitivity and responsiveness to the market	0	0	1*	1	0	1	1	1	1*	1	1
5	Collaborative planning	1	1	1	1	1	1	1	1	1	1	1
6	Flexibility	0	0	1	1	0	1	1	1	1*	1	1*
7	New product introduction	0	0	0	0	0	0	1	0	0	1	0
8	Delivery speed	0	0	1*	1	0	1	1*	1	1	1	1*
9	Cost reduction	0	0	0	0	0	0	1	0	1	1	0
10	Customer satisfaction	0	0	0	0	0	0	0	0	0	1	0
11	Quality product	0	0	0	0	0	0	1*	0	1	1	1

Table 5. Reachability matrix after adaptation

2.2.2.5. Determining the level and priority of the variables

In order to determine the level and priority of the variables, reachability set and antecedent set are determined for each variable (Mandal, Deshmukh 1994). The reachability set includes all the variables that can be reached through this variable and the antecedent set is all the variables through which these variables can be accessed (Huang *et al.* 2005). This can be done through reachability matrix. When the reachability set and antecedent set are determined for each variable, the common parts for each variable of reachability set and antecedent are recognized.

When the reachability set and antecedent set are determined and their common parts, it's time to determine the level of variables. In the first table, a variable has the highest level whose reachability set and antecedent set are the same (Agarwal *et al.* 2007). When these variables are determined, they are eliminated from the table and using the rest of the variables, the next table is formed. In the second table, like the first table, the second level variable is determined and this is done to determine all the levels of the variables

(Agarwal *et al.* 2007). In the present study, all of the results have been summarized in Table 6 and the levels of all the variables have been determined. Customer satisfaction, being the main goal of the agile supply chain is on the first level and development of skills in staff, use of IT and collaborative planning are on the lowest level.

Row	Variables	SSIM	Prerequisite	Common	Level
1	Development of skills in staff	1, 2, 3, 4, 5, 6, 7, 8, 9, 10, 11	1, 2, 5	1, 2, 5	Sixth
2	Use of IT	1, 2, 3, 4, 5, 6, 7, 8, 9, 10, 11	1, 2, 5	1, 2, 5	Sixth
3	Process integration	3, 4, 6, 7, 8, 9, 10, 11	1, 2, 3, 4, 5, 6, 8	3, 4, 6, 8	Fifth
4	Sensitivity and responsiveness to the market	3, 4, 6, 7, 8, 9, 10, 11	1, 2, 3, 4, 5, 6, 8	3, 4, 6, 8	Fifth
5	Collaborative planning	1, 2, 3, 4, 5, 6, 7, 8, 9, 10, 11	1, 2, 5	1, 2, 5	Sixth
6	Flexibility	3, 4, 6, 7, 8, 9, 10, 11	1, 2, 3, 4, 5, 6, 8	3, 4, 6, 8	Fifth
7	New product introduction	7, 10	1, 2, 4, 5, 6, 7, 8, 9, 11	7	Second
8	Delivery speed	3, 4, 6, 7, 8, 9, 10, 11	1, 2, 3, 4, 5, 6, 8	3, 4, 6, 8	Fifth
9	Cost reduction	7, 9, 10	1, 2, 3, 4, 5, 6, 8, 9, 11	9	Third
10	Customer satisfaction	10	1, 2, 3, 4, 5, 6, 7, 8, 9, 10, 11	10	First
11	Quality products	7, 9, 10, 11	1, 2, 3, 4, 5, 6, 8, 11	11	Fourth

Table 6. Determining the level of the variables

2.2.2.6. Analysis of MICMAC

In MICMAC analysis, the variables are categorized into four groups according to driving power and dependence power (see Fig. 3). The first set consists of autonomous variables whose leading and dependency power is weak. These variables are rather disconnected from the system and their relationship with the system is very weak (Agarwal *et al.* 2007). In this study, no variable was put in this group, and this shows the strong relationship between the variables in the process of developing strategies. Dependent variables are the second group with little leading power, but high dependency. Quality product, customer, new product introduction, and cost reduction are all in this group. These variables are mostly the result of agility for which a lot of factors are at work to create them and they themselves very seldom lead to other variables.

Customer satisfaction is the most outstanding among the others. The third group is the linkage variables with high leading power and high dependency (Ravi, Shankar 2005). These variables are unstable (Non-stationary) because any kind of change in any of them can affect the system and in turn, the feedback of the system can affect these variables as well. These variables include process integration, sensitivity and responsiveness to the market, flexibility, and delivery speed.

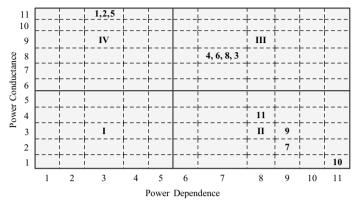


Fig. 3. Diagram of leading power and dependency

The fourth group is dependent variables with strong leading power but weak dependency. This group plays the role of the cornerstone of the model and in order to begin the system, they have to be asserted. Development of skills in staff, collaborative planning, and use of IT are in this group. Development of skills in staff is the most outstanding in this group and in order to achieve an agile supply chain, it has to be worked on.

3. Final model

When the levels and relationships of the variables are achieved (objectives in BSC) a map is drawn, as shown in Figure 4. The Figure shows that the variables are categorized into 6 groups. On the highest level lies customer satisfaction. On the lowest level, development of skills in staff, use of IT and collaborative planning whose role is the cornerstone of the model and agility has to start with these variables and take root to the other variables. These 3 variables have a mutual relationship and have led to the fourth perspective of BSC, that is learning and growth. The fifth level includes 4 variables: process integration, sensitivity and responsiveness to the market, flexibility and delivery speed, all of which have a mutual relationship with one another.

Quality products affect cost reduction (third level) and the cost reduction affects the new product introduction (second level). All of variables at level 2, 3, 4 and 5 of and 3 variables at sixth level have effects on these four variables. These four variables have also a one-way relationship with the quality products (fourth level). The result of ISM is the formation of the third perspective in BSC, the internal process. When these objectives are acquired, the bed to fulfill the customer satisfaction is paved (first level in the ISM and second perspective in the BSC).

Discussion and conclusions

In this study, we tried to develop a strategy for an agile supply chain in the steel industry so that it can react properly to the changes in the market and adjust to the tastes of the customers. Hence, we decided to utilize ISM and BSC techniques and also the concept

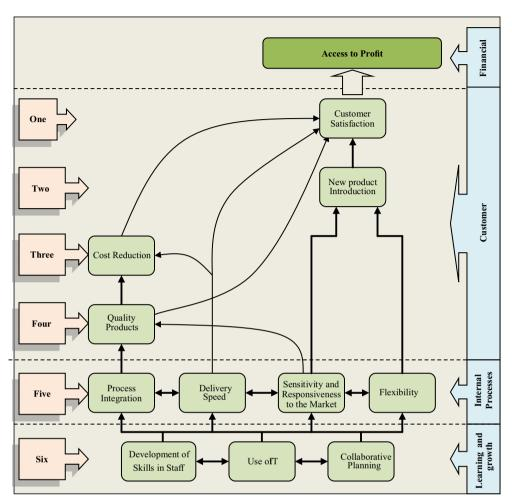


Fig. 4. Proposed agile supply chain criteria for the steel industry

of agility, and develop the agile supply chain strategy. For this purpose, after reviewing the literature on the concept of agility in supply chain and also investigating the company and interviewing the managers and experts within and outside supply chain, eleven factors were identified with a key role in the agility of the supply chain. These factors include: collaborative planning, use of information technology and staff's skill development in the learning and growth perspective; delivery speed, flexibility, sensitivity and responsiveness to the market, and process integration in the internal processes perspective; customer satisfaction, new product introduction, cost reduction and product quality in the customer perspective and ultimately the profit in the financial perspective. These factors are reconciled on by many researchers considering the concept of agility in the supply chain. We have also conducted interviews with experts to confirm the importance. After recognizing these factors, they were structured in BSC perspectives and their measurement scales were developed. Then, using ISM techniques, their continuance and relationship were measured. The findings of the study show that 3 factors, staff's skill development, use of IT and collaborative planning are at the lowest level of the ISM and they form the learning and growth perspective of BSC. This means, to begin to make the supply chain agile, one has, to begin with these factors, which lead to the agility of the factors in the higher level (processes integration, sensitivity and responsiveness to the market, flexibility and delivery speed). The results are obtained from MICMAC analysis. These factors have a high level of leading power and can lead to other factors. The second set of these factors include process integration, sensitivity and responsiveness to the market, flexibility and delivery speed, with high leading power and also a high level of dependency. These factors play the role of the medium from previous factors to the next factors. They are categorized in the internal processes perspective of BSC.

The result of this study contributes to the literature in the sense that BSC and ISM integration reveals the importance of each factor and also relates the relationship and priority of each. The factors related to learning and growth in the ISM and BSC are put at the lowest level. In the next level, the factors related to the internal processes are placed and in turn, factors related to the perspective of customers, and then financial factors. This means that in order to plan and perform a strategy, the learning and growth perspectives are to be achieved. This leads to the growth and development of internal processes. If these two aspects are gained, the third perspective (customer satisfaction) emerges and as a result of all these, the fourth perspective (financial) emerges. This lets managers know what to take into consideration when taking actions. In addition, using BSC makes it possible to perform the strategy properly.

As mentioned earlier, supply chain includes 3 subcategories, suppliers, manufacturing or service organization, and customers. In this study, an agile strategy for all the chain was developed at the same time. If one develops strategy separately for each of the 3 parts of the supply chain, it helps the outcomes and covers this limitation. So, future studies could handle this issue. Another limitation of this study is the case analyzed. Future studies can develop the population to an industry and study more companies at the same time. This can lead to the results with more generalizability. Another branch of research in this regard can be the management of knowledge, with a key role in designing agility strategy.

References

Agarwal, A.; Shankar, R. 2002. Modelling integration and responsiveness on a supply chain performance: a system dynamics approach, *International Journal System Dynamics and Policy-Making* 14(1–2): 61–83.

Agarwal, A.; Shankar, R.; Tiwari, M. K. 2007. Modeling agility of supply chain, *Industrial Marketing Management 36*(4): 443–457.

https://doi.org/10.1016/j.indmarman.2005.12.004

Ambe, I. 2010. Agile supply chain: strategy for competitive advantage, *Journal of Global Strategic Management* (7)7: 5–17. https://doi.org/10.20460/JGSM.2010415835

Ameri, F.; Patil, L. 2012. Digital manufacturing market: a semantic web-based framework for agile supply chain deployment, *Journal of Intelligent Manufacturing 23*(5): 1817–1832. https://doi.org/10.1007/s10845-010-0495-z

Anderson, D. L.; Lee, H. 1999. Synchronized supply chains: the new frontier, in D. Anderson (Ed.). *Achieving Supply Chain Excellence through technology*. San Francisco: Montgomery Research.

Aronsson, H.; Abrahamsson, M.; Spens, K. 2011. Developing lean and agile health care supply chains, *Supply Chain Management: an International Journal* 16(3): 176–183. https://doi.org/10.1108/1359854111127164

Baker, P. 2008. The design and operation of distribution centres within agile supply chains, *International Journal of Production Economics* 111(1): 27–41. https://doi.org/10.1016/j.ijpe.2006.09.019

Bal, J.; Wilding, R. D.; Gundry, J. 1999. Virtual teaming in the agile supply chain, *Team Performance Management* 5(6): 174–193. https://doi.org/10.1108/09574099910806003

Baramichai M. 2007. *Supplier partnership establishment under uncertainties for agile organization*: PhD thesis. Lehigh University.

Beamon, B. M.; Ware, T. M. 1998. A process quality model for the analysis, improvement and control of supply chain systems, *International Journal of Physical Distribution & Logistics Management* 28(9/10): 704–715. https://doi.org/10.1108/09600039810248127

Bentes, A. V.; Carneiro, J.; da Silva, J. F.; Kimura, H. 2012. Multidimensional assessment of organizational performance: integrating BSC and AHP, *Journal of Business Research* 65(12): 1790–1799. https://doi.org/10.1016/j.jbusres.2011.10.039

Bhagwat, R.; Sharma, M. K. 2007. Performance measurement of supply chain management: a balanced scorecard approach, *Computers & Industrial Engineering* 53(1): 43–62. https://doi.org/10.1016/j.cie.2007.04.001

Braunscheidel, M. J. 2005. *Antecedents of supply chain agility: an empirical investigation*: PhD thesis. The State University of New York at Buffalo.

Braunscheidel, M. J.; Suresh, N. C. 2009. The organizational antecedents of a firm's supply chain agility for risk mitigation and response, *Journal of Operations Management* 27(2): 119–140. https://doi.org/10.1016/j.jom.2008.09.006

Carr, A. S.; Pearson, J. N. 1999. Strategically managed buyer-supplier relationships and performance outcomes, *Journal of Operations Management* 17(5): 497–519. https://doi.org/10.1016/S0272-6963(99)00007-8

Chiang, C.-Y.; Kocabasoglu-Hillmer, C.; Suresh, N. 2012. An empirical investigation of the impact of strategic sourcing and flexibility on firm's supply chain agility, *International Journal of Operations & Production Management* 32(1): 49–78. https://doi.org/10.1108/01443571211195736

Christopher, M. 2000. The agile supply chain, *Industrial Marketing Management* 29(1): 37–44. https://doi.org/10.1016/S0019-8501(99)00110-8

Christopher, M.; Jüttner, U. 2000. Developing strategic partnerships in the supply chain: a practitioner perspective, *European Journal of Purchasing & Supply Management* 6: 117–127. https://doi.org/10.1016/S0969-7012(99)00038-6

Christopher, M.; Towill, D. 2001. An integrated model for the design of agile supply chains supply chains, *International Journal of Physical Distribution* 31(4): 235–246. https://doi.org/10.1108/09600030110394914

Cooper, R.; Slagmulder, R. 1998. Cost management beyond the boundaries of the firm, *Management Accounting* 79(9): 18–20. [online], Available from Internet: http://search.proquest.com/ docview/229783452?accountid=14643\nhttp://mlbsfx.sibi.usp.br:3410/sfxlcl41?url_ver=Z39.88-

 $2004 \&rft_val_fmt=info:ofi/fmt:kev:mtx:journal&genre=article&sid=ProQ:ProQ:abiglobal&atitle=Cost+management+beyond+the+boundaries+of+the+f$

Cunha Callado, A. A.; Jack, L. 2015. Balanced scorecard metrics and specific supply chain roles, *International Journal of Productivity and Performance Management* 64(2): 288–300.

Dev, N. K.; Shankar, R.; Dey, P. K. 2014. Reconfiguration of supply chain network: an ISMbased roadmap to performance, *Benchmarking* 21(3): 386–411. https://doi.org/10.1108/BIJ-03-2012-0018

Fouladgar, M. M.; Yazdani-Chamzini, A.; Zavadskas, E. K. 2011. An integrated model for prioritizing strategies of the Iranian mining sector, *Technological and Economic Development of Economy* 17(3): 459-483.

https://doi.org/10.3846/20294913.2011.603173

Frohlich, M. T.; Westbrook, R. 2001. Arcs of integration: an international study of supply chain strategies, *Journal of Operations Management* 19(2): 185–200. https://doi.org/10.1016/S0272-6963(00)00055-3

Faisal, M. N.: Banwet, D. K.;Shankar, R. 2006. Supply chain risk mitigation: modeling the enablers, *Business Process Management Journal* 12(4), 535–552. https://doi.org/10.1108/14637150610678113

Ghatari, A. R.; Mehralian, G.; Zarenezhad, F.; Rasekh, H. 2013. Developing a model for agile supply: an empirical study from Iranian pharmaceutical supply chain, *Iranian Journal of Pharmaceutical Research* 12(Suppl.): 189–201. https://doi.org/10.1108/IJPHM-09-2013-0050

Giachetti, R. E.; Martinez, L. D.; Sáenz, O. A.; Chen, C. S. 2003. Analysis of the structural measures of flexibility and agility using a measurement theoretical framework, *International Journal of Production Economics* 86(1): 47–62. https://doi.org/10.1016/S0925-5273(03)00004-5

Gillyard, A. E. 2003. *The relationship among supply chain characteristics, logistics and manufacturing strategies, and performance:* PhD thesis. Ohio State University.

Goldman, S. L.; Nagel, R. N.; Preiss, K. 1995. Agile competitors and virtual organizations: strategies for enriching the customer, *Long Range Planning* 29(1): 131–131. [online], [cited 4 January 2016]. Available from Internet: http://search.ebscohost.com/login.aspx?direct=true&db=bth&AN =12300608&site=ehost-live

Gosling, J.; Naim, M.; Towill, D. 2013. A supply chain flexibility framework for engineer-toorder systems, *Production Planning & Control* 24(7): 552–566. https://doi.org/10.1080/09537287.2012.659843

Gosling, J.; Purvis, L.; Naim, M. M. 2010. Supply chain flexibility as a determinant of supplier selection, *International Journal of Production Economics* 128(1): 11–21. https://doi.org/10.1016/j.ijpe.2009.08.029

Grenoble, W. L. 1994. *Management logistics quality, speed and complexity lessons from the field service industry*: PhD thesis. Pennsylvania State University.

Gunasekaran, A.; McGaughey, R. E. 2003. TQM is supply chain management, *The TQM Magazine* 15(6): 361–363. https://doi.org/10.1108/09544780310502688

Gunasekaran, A. 1999. Agile manufacturing: a framework for research and development, *International Journal of Production Economics* 62: 87–105. https://doi.org/10.1016/S0925-5273(98)00222-9

Gunasekaran, A.; Lai, K.-H.; Cheng, T. C. E. 2008. Responsive supply chain: a competitive strategy in a networked economy, *Omega* 36(4): 549–564. https://doi.org/10.1016/j.omega.2006.12.002

Harrison, A.; Christopher, M.; van Hoek, R. 1999. Creating the agile supply chain. London: Institute of Logistics & Transport.

Hausman, W. H. 2003. Supply Chain Performance Metrics, in T. P. Harrison, H. L. Lee, J. J. Neale (Eds.). *The Practice of Supply Chain Management: Where Theory and Application Converge*. New York: Springer Science & Business, 61–73.

Helo, P.; Xiao, Y.; Jiao, J. R. 2006. A web-based logistics management system for agile supply demand network design, *Journal of Manufacturing Technology Management* 17(8): 1058–1077. https://doi.org/10.1108/17410380610707384

Huang, J.-J.; Tzeng, G.-H.; Ong, C.-S. 2005. Multidimensional data in multidimensional scaling using the analytic network process, *Pattern Recognition Letters* 26(6): 755–767. https://doi.org/10.1016/j.patrec.2004.09.027

Kaplan, R. S.; Norton, D. P. 1996a. *The balanced scorecard: translating strategy into action*. Harvard: Harvard Business School Press. https://doi.org/10.1109/JPROC.1997.628729

Kaplan, R. S.; Norton, D. P. 1996b. Using the balanced scorecard as a strategic management system, *Harvard Business Review* 74(1): 75-85. https://doi.org/10.1016/S0840-4704(10)60668-0

Kaplan, R. S.; Norton, D. P. 2001. *The strategy-focused organization: how balanced scorecard companies thrive in the new business environment*. Harvard: Harvard Business School Press. https://doi.org/10.5465/AMLE.2005.19086796

Kaplan, R. S.; Norton, D. P. 2005. The balanced scorecard: measures that drive performance, *Harvard Business Review* 83(7–8): 172–182.

Kaplan, R. S.; Norton, D. P. 1992. The balanced scorecard – measures that drive performance, *Harvard Business Review* 70(1): 71–79.

Kaplan, R.; Norton, D. 2000. The strategy focused organization: how balanced scorecard companies thrive in the new business environment. Boston, MA: HBS Press.

Khaleghinasab, M. M.; Razmi, J.; Babazadeh, R. 2014. Multi – period agile supply chain network modeling under definite demand, *Journal of Applied Science and Engineering Management* 2(1): 24–40.

Khawaja, A. S. 2004. *Information technology antecedents to supply chain integration and firm performance*: PhD thesis. University of South Carolina.

Kisperska-Moron, D.; Swierczek, A. 2009. The agile capabilities of Polish companies in the supply chain: an empirical study, *International Journal of Production Economics* 118(1): 217–224. https://doi.org/10.1016/j.ijpe.2008.08.019

Lau Antonio, K. W.; Yam, R. C. M.; Tang, E. 2007. The impacts of product modularity on competitive capabilities and performance: an empirical study, *International Journal of Production Economics* 105(1): 1–20. https://doi.org/10.1016/j.ijpe.2006.02.002

Lee, H. L.; So, K. C.; Tang, C. S. 2000. The value of information sharing in a two-level supply chain, *Management Science* 46(5): 626–643. https://doi.org/10.1287/mnsc.46.5.626.12047

Lee, H. L.; Padmanabhan, V.; Whang, S. 1997. The bullwhip effect in supply chains, *Sloan Management Review Association* 38(3): 93–102. https://doi.org/10.1287/mnsc.43.4.546

Liu, H.; Ke, W.; Wei, K. K.; Hua, Z. 2013. The impact of IT capabilities on firm performance: the mediating roles of absorptive capacity and supply chain agility, *Decision Support Systems* 54(3): 1452–1462. https://doi.org/10.1016/j.dss.2012.12.016

Magretta, J. 1998. Fast global and entrepreneurial: supply chain management, Hong Kong style – an interview with Victor Fung, *Harvard Business Review* 76(5): 102–114.

Mandal, A.; Deshmukh, S. G. 1994. Vendor selection using interpretive structural modelling (ISM), *International Journal of Operation & Production Management* 14(6): 52–59.

Mason-Jones, R.; Towill, D. R. 1999. Using the information decoupling point to improve supply chain performance, *The International Journal of Logistics Management* 10(2): 13–26. https://doi.org/10.1108/09574099910805969

Mason-Jones, R.; Naylor, B.; Towill, D. R. 2000. Engineering the leagile supply chain, *International Journal of Agile Management Systems* 2(1): 54–61. https://doi.org/10.1108/14654650010312606

Mehralian, G.; Zarenezhad, F.; Ghatari, A. 2013. Developing a model for an agile supply chain in pharmaceutical industry, *International Journal of Pharmaceutical and Healthcare Marketing* 9(1): 74–91. https://doi.org/10.1108/IJPHM-09-2013-0050

Mentzer, J. T.; Foggin, J. H.; Golicic, S. L. 2000. Collaboration: the enablers, impediments, and benefits, *Supply Chain Management Review* 4(4): 52.

Mishra, P.; Sharma, R. K. 2015. Integration of Six Sigma and ISM to improve supply chain coordination – a conceptual framework, *International Journal of Production Management & Engineering* 3(1): 75. https://doi.org/10.4995/ijpme.2015.3150

Ng, S. T.; Skitmore, M. 2014. Developing a framework for subcontractor appraisal using a Balanced Scorecard, *Journal of Civil Engineering and Management* 20(2): 149–158. https://doi.org/10.3846/13923730.2013.802705

Pall, G. A. 1987. Quality process management. New Jersey: Prentice - Hall.

Patil, R. 2006. *Improved techniques for due date quotation in realistic production environments*: PhD thesis. University of Colorado.

Plonka, F. E. 1997. Developing a lean and agile work force, *The International Journal of Human Factors in Manufacturing* 7(1): 11–20.

https://doi.org/10.1002/(SICI)1520-6564(199724)7:1<11::AID-HFM2>3.0.CO;2-J

Power, D. J.; Sohal, A. S.; Rahman, S.-U. 2001. Critical success factors in agile supply chain management – an empirical study, *International Journal of Physical Distribution & Logistics Management* 31(4): 247–265. https://doi.org/10.1108/09600030110394923

Qrunfleh, S.; Tarafdar, M. 2013. Lean and agile supply chain strategies and supply chain responsiveness: the role of strategic supplier partnership and postponement, *Supply Chain Management: An International Journal* 18(6): 571–582.

Ravi, V.; Shankar, R. 2005. Analysis of interactions among the barriers of reverse logistics, *Technological Forecasting and Social Change* 72(8): 1011–1029. https://doi.org/10.1016/j.techfore.2004.07.002

Ramdas, K.; Spekman, R. E. 2000. Chain or shackles: understanding what drives supply-chain performance, *Interfaces* 30(4): 3–21. https://doi.org/10.2307/25062616

Ray, S. 2001. Lead time management in supply chains: PhD thesis. University of Waterloo, Ontario, Canada.

Roh, J.; Hong, P.; Min, H. 2014. Implementation of a responsive supply chain strategy in global complexity: the case of manufacturing firms, *International Journal of Production Economics* 147(PART B): 198–210. https://doi.org/10.1016/j.ijpe.2013.04.013

Rosenzweig, E. D.; Roth, A. V.; Dean, J. W. 2003. The influence of an integration strategy on competitive capabilities and business performance: an exploratory study of consumer products manufacturers, *Journal of Operations Management* 21(4): 437–456. https://doi.org/10.1016/S0272-6963(03)00037-8

Sherehiy, B.; Karwowski, W.; Layer, J. K. 2007. A review of enterprise agility: concepts, frameworks, and attributes, *International Journal of Industrial Ergonomics* 37(5): 445–460. https://doi.org/10.1016/j.ergon.2007.01.007

Simchi-Levi, D.; Kaminsky, P.; Simchi-Levi, E. 2003. Designing and managing the supply chain: concepts, strategies, and case studies, Vol. 1. McGraw-Hill/Irwin.

Stratton, R.; Warburton, R. D. H. 2003. The strategic integration of agile and lean supply, *International Journal of Production Economics* 85: 183–198. http://doi.org/10.1016/S0925-5273(03)00109-9

Svensson, G. 2001. Perceived trust towards suppliers and customers in supply chains of the Swedish automotive industry, *International Journal of Physical Distribution & Logistics Management* 31(9): 647–662. http://doi.org/10.1108/09600030110408152

Swafford, P. M. 2003. *Theoretical development and empirical investigation of supply chain agility:* PhD thesis. Georgia Institute of Technology.

Swafford, P. M.; Ghosh, S.; Murthy, N. 2008. Achieving supply chain agility through IT integration and flexibility, *International Journal of Production Economics* 116(2): 288–297. http://doi.org/10.1016/j.ijpe.2008.09.002

Swafford, P. M.; Ghosh, S.; Murthy, M. 2006. The antecedents of supply chain agility of a firm: scale development and model testing, *Journal of Operation Management* 24: 170–188.

Tan, K. C.; Kannan, V. R.; Handfield, R. B. 1998. Supply chain management: supplier performance and firm performance, *International Journal of Purchasing and Materials Management* 34(3): 2–9.

Tari, J. J.; Molina, J. F.; Castejon, J. L. 2007. The relationship between quality management practices and their effects on quality outcomes, *European Journal of Operational Research* 183: 483–501.

Teece, D. J.; Pisano, G.; Shuen, A. 1997. Dynamic capabilities and strategic management, *Strategic Management Journal* 18(7): 509–533. http://doi.org/10.1016/S0167-2681(96)00895-5

Tolone, W. J. 2000. Virtual situation rooms: connecting people across enterprises for supply-chain agility, *CAD Computer Aided Design* 32(2): 109–117. http://doi.org/10.1016/S0010-4485(99)00094-9

Tseng, Y. H.; Lin, C. T. 2011. Enhancing enterprise agility by deploying agile drivers, capabilities and providers, *Information Sciences* 181(17): 3693–3708. http://doi.org/10.1016/j.ins.2011.04.034

Van Hoek, R. I.; Harrison, A.; Christopher, M. 2001. Measuring agile capabilities in the supply chain, *International Journal of Operations & Production Management* 21(1/2): 126–148. https://doi.org/10.1108/01443570110358495

Van Hoek, R. I. 2001. Epilogue – moving forward with agility, *International Journal of Physical Distribution & Logistics Management* 31(4): 290–301. https://doi.org/10.1108/09600030110394941

Vukomanovic, M.; Radujkovic, M. 2013. The balanced scorecard and EFQM working together in a performance management framework in construction industry, *Journal of Civil Engineering and Management* 19(5): 683–695.

https://doi.org/10.3846/13923730.2013.799090

Warfield, J. N. 1974. Toward interpretation of complex structural models, *IEEE Transactions* on Systems, Man, and Cybernetics 4(5): 405–417. http://doi.org/10.1109/TSMC.1974.4309336

Warfield, J. N. 1976. *Societal systems: planning, policy, and complexity.* New York: Wiley Interscience.

White, A.; Daniel, E. M.; Mohdzain, M. 2005. The role of emergent information technologies and systems in enabling supply chain agility, *International Journal of Information Management* 25(5): 396–410. http://doi.org/10.1016/j.ijinfomgt.2005.06.009

Yeung, A. C. L. 2008. Strategic supply management, quality initiatives, and organizational performance, *Journal of Operations Management* 26(4): 490–502. http://doi.org/10.1016/j.jom.2007.06.004

Yusuf, Y. Y.; Gunasekaran, A.; Adeleye, E. O.; Sivayoganathan, K. 2004. Agile supply chain capabilities: determinants of competitive objectives, *European Journal of Operational Research* 159(2): 379–392. http://doi.org/10.1016/j.ejor.2003.08.022

Yusuf, Y. Y.; Sarhadi, M.; Gunasekaran, A. 1999. Agile manufacturing: the drivers, concepts and attributes, *International Journal of Production Economics* 62(1): 33–43. http://doi.org/10.1016/S0925-5273(98)00219-9 Ali TIZROO. Doctor, Assistant Professor, and Member of Scientific Panel, Department of Literature and Humanities, Hormozgan University, Bandarabbas, Iran. PhD in Industrial management, M.A of Industrial management. He has published numerous academic books in the management field in Persian and served as supervisor for M.A and PhD theses. Research interests: operational research, agility, quality management, MCDM, MADM, sustainability issues in supply chain.

Ahmad ESMAEILI. PhD candidate in operation and production management. Department of Industrial Management. School of Management and Accounting. Allameh Tabataba'i University, Tehran, Iran. Currently working as a part-time instructor in various Academic Centres. He is also working on his PhD thesis and as the researcher and statistical analysts. He is a reviewer for various national and international journals. Research interests: decision-making theories, supply chain management, qualitative research methods, and sustainability issues in supply chain management, quality management, logistics, and service industry.

Ehsan KHAKSAR. Postgraduate of industrial management, Department of Literature and Humanities, Hormozgan University, Bandarabbas, Iran. University assistant coach, Researcher and statistical analysts. Fluent software: SPSS, Lisrel, Expert Choice, Smart PLS, Amos. Research interests: supply chain management, agility, multiple criteria decision making and quality management, modeling.

Jonas ŠAPARAUSKAS. Doctor, Associate Professor. Department of Construction Technology and Management. Vice Dean of Faculty of Civil Engineering at Vilnius Gediminas Technical University, Lithuania. First degree in civil engineering, Vilnius Gediminas Technical University (1997). Master of Science (1999). Doctor (2004). Member of EURO Working Group OR in Sustainable Development and Civil Engineering (EWG-ORSDCE). He has published over 50 publications. Research interests: construction technology and organization, project management, quality management, multiple criteria decision making, sustainable development.

Mohammad Mahdi MOZAFFARI. Doctor, Assistant Professor. Department of Industrial Management. Faculty of Social Sciences at Imam Khomeini International University, Ghazvin, Iran. Served as a member of Imam Khomeini International University Council. Member of Foundation council for the Allameh Majlesi Higher Education Institute. He has published numerous academic books in the management field in Persian and served as supervisor for M.A and PhD theses. Research interests: supply chain management, MADM, MCDM, quality management, philosophical grounds in management.