READJUSTING TRADE-OFFS AMONG CRITERIA IN INTERNAL RATINGS OF CREDIT-SCORING: AN EMPIRICAL ESSAY OF RISK ANALYSIS IN MORTGAGE LOANS

Fernando A. F. Ferreira¹, Ronald W. Spahr², Irina F. M. D. Gavancha³, Amali Çipi⁴

¹School of Management and Technology, Polytechnic Institute of Santarém, Complexo Andaluz, Apartado 295, 2001-904 Santarém, Portugal ²Department of Finance, Insurance and Real Estate, Fogelman College of Business and Economics, University of Memphis, Memphis, TN 38152-3120, USA ³Caixa Geral de Depósitos/Sardoal, Rua 5 de Outubro, 23, 2230-121 Sardoal, Portugal ⁴Department of Business Administration, Faculty of Economics, University of Vlora "Ismail Qemali", Sheshi Pavarësia, 9401 Vlorë, Albania E-mails: ¹fernando.ferreira@esg.ipsantarem.pt or fernando.ferreira@memphis.edu (corresponding author); ²rspahr@memphis.edu; ³irina.diogo.gavancha@cgd.pt; ⁴amalia.cipi@univlora.edu.al

Received 11 December 2011; accepted 13 February 2012

Abstract. Credit-scoring becomes increasingly important in poor economies and recessions. Decreasing liquidity due to reduced access to both money and debt markets has induced banks to impose restrictions on offering credit, including credit for mortgage loans. In this paper we analyze the internal rating system used by one of the top-five banks in Portugal, and propose a methodological framework which, based on an application of the Delphi technique, allows adjusting trade-offs among evaluation criteria and provides decision makers with a fairer, more accurate and transparent mortgage risk evaluation system.

Keywords: credit-scoring, Delphi technique, evaluation criteria, mortgage loan, risk analysis, trade-offs.

Reference to this paper should be made as follows: Ferreira, F. A. F.; Spahr, R. W.; Gavancha, I. F. M. D.; Çipi, A. 2013. Readjusting trade-offs among criteria in internal ratings of credit-scoring: an empirical essay of risk analysis in mortgage loans, *Journal of Business Economics and Management* 14(4): 715–740.

JEL Classification: C44, G21, M10.

1. Introduction

Housing acquisition is generally the largest investment for most households, thus requiring careful analysis from all economic agents involved in the transaction (e.g. individuals, families, credit institutions). Since most families do not have the capital available to outright purchase a residence, mortgages in the form of bank loans are the most common solution for home acquisition. However, because of the effects of the current economic conjuncture, regulators have been encouraging banks to develop more sophisticated risk models with the purpose of "better quantifying the financial risks they face and assigning the necessary economic capital" (Lopez, Saidenberg 2000: 152). From this standpoint, remarkable progress has occurred recently in terms of credit risk modeling (for a categorized literature review, see Altman, Saunders 1998; Crook et al. 2007; Suhobokov 2007; Ince, Aktan 2009; Yu et al. 2009; Wang et al. 2011). Still, as recognized by many (e.g. Altman, Saunders 1998; Lopez, Saidenberg 2000; Doumpos, Zopounidis 2001; Doumpos et al. 2002; Mačerinskienė, Ivaškevičiūtė 2008; Thomas 2009; Twala 2010), despite the strengths and widespread application of current methodologies, models, techniques and/or simple applications, each solution has specific drawbacks where clarification is required on a number of issues. For example, Ferreira et al. (2011) observed a lack of transparency in the way trade-offs among evaluation criteria are made explicit. From this perspective, this paper analyzes the internal rating system used by one of the top-five banks operating in Portugal, in terms of mortgage loan risk analysis. In fact, based on a Delphi panel composed of mortgage loan risk analysts from the bank being analyzed, this paper contributes to the credit-scoring literature by formulating an approach allowing for the readjustment of trade-offs among criteria and introducing additional transparency in the decision-making process.

Methodologically, we analyze the major modalities of mortgages in Portugal, and the major performance measures included in the bank's current system, allowing for a better understanding of and insight into the current mortgage process. Understanding the mortgage process is extremely important for the application of the Delphi technique and for promoting consensus among panel members, which may ultimately lead to new scrutiny among evaluation criteria, and to a fairer mortgage risk evaluation system. To the best of our knowledge, this constitutes a novel approach in the credit-scoring literature.

The remainder of the paper is structured as follows. Section 2 reviews existing literature on mortgage lending, credit scoring and importance for a country's economy. Section 3 describes the current system used by the bank, and sections 4, 5 and 6 discuss the application of the Delphi technique, its results in terms of trade-offs readjustment, and the advantages and disadvantages of our analysis, respectively. Section 7 tests the "new" model, and section 8 concludes the paper.

2. The relevance of mortgage loan for a country's economy

As mentioned previously, buying a home is generally the largest investment for most households, and since most families have only a small portion of the capital required to purchase a home, bank mortgage loans (ML) are the most common solution for

home acquisition. Historically, mortgage lending has allowed the private sector to satisfv stakeholders' interests, and stimulate the economy because it allows for: (1) the development of the housing construction industry, which secondarily supports related business activities; (2) direct and indirect stimuli of job growth, contributing to a higher employment rate; (3) expansion of the financial services industry; (4) productivity increases by providing a demand for domestically supplied goods and services that meet existing housing needs; (5) increases in the circulation of money among economic agents; and (6) significant contribution to the country's Gross Domestic Product (GDP) (i.e. wealth-generating economic conditions and increasing money circulation contribute to GDP growth). In this sense, mortgage lending has a significant impact on a country's economy, not only because it stimulates increased household consumption (Lima et al. 1995) but also because it offers the possibility to reduce unemployment, which, in turn, boosts productivity and generates greater economic wealth by increasing money circulation and the need for more products and/or services. Furthermore, as pointed out by Mari and Renò (2005: 83), the importance of ML for a country's economy is based on a reciprocal influence (i.e. in a slumping economy, there are no positive impacts on real estate). Quoting the authors, "the market for mortgage loans is of primary importance in any developed country, and its quality is directly connected to the quality of the whole economy".

2.1. Mortgage lending in Portugal

Renting has always be an unfavourable option in the Portuguese housing market due to, among other reasons, legislation and heavy bureaucracy (for further details, see Constantino 2011). As such, home purchase was the preferable option during recent decades, and banks, pressured by chronically low margins, turned to mortgage lending. As illustrated in Figure 1, mortgage loans represent 46% of the credit portfolio in Portugal.

The scenario presented in Figure 1 can also be explained by the current economic conjuncture, which denotes a reduced employment rate, salary reductions and increasing individual and corporate taxes. Thus, because of reduced income and less personal capital, people have no option other than to request mortgage loans. Nonetheless, because Portuguese banks have been losing access to money and medium-term and long-term debt markets, they have been following the directions of the European Central Bank (ECB) and imposing severe restrictions on access to credit. Constantino (2011)

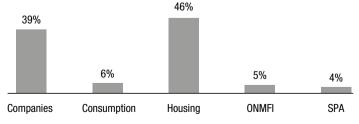


Fig. 1. Credit portfolio in Portugal *Source:* Constantino (2011, adap.).

observes that these restrictions negatively impact the Portuguese economy, but became more a requirement than an option. Table 1 presents the existing four pillars on which the mortgage credit typology is based in Portugal (i.e. general regime, disabled regime, subsidized regime, and young subsidized regime).

For the proper functioning of the four regimes of mortgage loans identified in Table 1, a few features need to be clarified. These features are related to the interest rate, type of reimbursement, and guarantees (Table 2).

General	Disabled	Subsidized and Young Subsidized
Regime	Regime	Regime
Integrates households wishing to purchase housing under the Decree-Law 349/98 of November 11 th 1998.	Is intended for individuals with a disability degree equal or greater than 60%, allowing access to a cheaper acquisition system, regulated by the Decree-Law 43/76 of January 20 th and 202/96 of October 23 rd .	Previously regulated by Article 13 th 349/98 of November 11 th and by Regulation 1177/2000 of December 15 th , this regime changed after September 30 th 2002, remaining the imposition of proof on the number of household members.

Table	1.	Mortgage	loan	regimes	and	characteristics	in	Portugal
14010	••	mongage	iouii	regimes	ana	enaracteristics		ronugui

Source: Banco de Portugal (2011a).

	Modalities	Description		
Interest Rate	Fixed	Interests vary according to variations of the indexed rate		
	Progressive	Interests increase in accordance with the time course		
	Mixed	Combination of regimes		
Reimbursement	Pattern	The French method is applied		
	Grace Period	Period of time where there is payment of interests without capital amortization		
	Deferred Capital	Part of capital in debt is postponed to the end of the loan		
Guarantees	Hypothec	Serves as a guarantee in case of absence of debt payments		
	Bail	A third economic agent will pay the debt in case of default		
_	Life Insurance	Covers the loan in case of disability or death		

Table 2. Mortgage	loan interest rate	reimbursement and	onarantees
Table 2. Mongage	ioan muciest rate,	i cinioui scincine and	guarantees

Source: Banco de Portugal (2011b).

2.2. The importance of mortgage loan risk evaluation

After framing the existing regimes of ML in Portugal, it is important to understand how the decision process works, considering several administratively pre-established weighted evaluation criteria. It is important to bear in mind that these criteria (and respective weights) are the basis of the evaluation of a loan request, and ultimately will support the decision of approving or disapproving the loan. There are three major phases of the mortgage loan evaluation process: *request entry*, *process analysis*, and *decision*.

Detailed explanations of the different phases of the process are beyond the scope of this paper. However, in broad terms, the process begins with a request entry, where clients formalize the request for the desired mortgage loan. In order to define the customer profile, several documents are included in the process: (1) identity card; (2) taxpayer number; (3) receipts of the last three Pay periods; (4) IRS and settlement note; (5) bank account balance; (6) plan of the house, and building handbook (required for property valuation); and (7) building license (necessary if the aim is to build). In the second phase of the process (i.e. process analysis), the level of risk associated with the client is determined. To this end, banks have a fundamental tool for the risk evaluation process, called Consultation of Credit Responsibilities (CCR), which is provided by the Banco de Portugal (BP) (i.e. Portuguese Central Bank), and allows banks to access accurate and reliable information on the client's profile, given the client's written permission. Among other things, this CCR operational tool allows financial institutions to define the level of responsibility (borrower/guarantor), the credit situation (degree of payment compliance), the typology of the financial product, and the type of guarantee (see again Table 2). Analyzing the customer's profile is just one of the components of the evaluation process. Other components consider the evaluation of the property. The third phase of the process (i.e. decision) follows from the composite results among the different components of the process. Thus, banks have internal ratings for credit-scoring, which provides supporting evidence for the final lend or reject decision.

2.3. Internal rating system for credit-scoring

The different phases of a mortgage loan evaluation process briefly presented in the previous subsection help in assessing the risk of the customer, and/or the credit operation. Obviously, different risk levels will require different interest rate spreads. Based on the Basel directive, spreads should be defined within the scope of limiting the risk for banks. Correspondingly, banks have conceived and developed internal rating systems for credit-scoring, which measures the risk of each credit transaction. In the Portuguese financial system, the most common evaluation criteria included in the internal rating systems are:

- Loan-To-Value (LTV): Balances the funding with the guarantee associated to the operation;
- Rate of Effort: Calculates the customer's capacity for paying the loan;
- *Customer's Age*: Considered a key factor not only for the credit institution but also for the insurance company that will provide the guarantee;

- Professional Status: Considers knowledge of the client's employment situation;
- Household: Indicates the funds available to meet the primary needs of the client;
- *Involvement*: Assumes a cross-selling perspective and contextualizes the client by providing information on his/her bank account average balance, existence of financial investments, credit cards, and other existing banking products.

A composite of the above criteria results in either a "*favourable*" or "*unfavourable*" lending decision. In practice, these outcomes are based on a "1" to "10" scale, which also determines the interest rate spread (further details are presented in section 3). In Portugal, due to the current social and economic situation, mortgage lending underwriting requirements imposed by financial institutions tend to be severe. Among others, these requirements include the reduction of the LTV and the adoption of long-term loans. The associate spreads and indexed rates also tend to be high, and often unaffordable for most families.

3. The current model for mortgage risk evaluation

Regardless of how financial institutions innovate and modify the modalities of mortgage loans, this credit underwriting process, and respective calculation of the risk associated with each client, usually is based on similar evaluation criteria. In the next two subsections, we specifically describe the internal rating system for mortgage loans creditscoring used by one of the top-five banks operating in Portugal. Insights of the analysis will assist in understanding how the decision process works, and the way composite results from the criteria are made explicit.

3.1. Criteria generally considered

As previously discussed, the internal ranking system for credit-scoring is a tool that helps banks in evaluating underwriting risk of mortgage loan requests. However, the criteria presented in subsection 2.3 are usually insufficient for an accurate risk evaluation. As such, banks are forced to consider a wider range of information (i.e. more information about a client will generally result in a more reliable underwriting credit score). After due consideration of the variables, two types of analysis should be performed: *documentary analysis* and *behavioral analysis*. *Documentary analysis* is a study performed by financial institutions using data collected from the documents submitted by the client. This includes:

- *IRS/Settlement Note*: Allows knowing the number of household elements, and calculating the *rate of effort*;
- BP Responsibilities: This item also enables calculation of the rate of effort based on classified information;
- Property Assessment: Allows calculating the LTV;
- Banking Extracts: Allows calculating the average balance of the client's bank account, and checking if the client is (or not) averse to savings. This also allows the institution to ascertain the ability of self-financing of their customers;
- *Employer Declaration*: Reveals the type of contract, in terms of job stability, established between the client and the respective employer.

The *behavioral analysis* is used in conjunction with the *documentary analysis* to identify the client's age, degree of involvement with the financial institution (i.e. existence of low, intermediate or high number of products utilized, such as: debit/credit cards; insurances and saving accounts and/or deposits) and other client features. To illustrate the current model of analysis, Table 3 presents the clusters of variables (and aggregated weights) included in the decision process.

Cluster	Variables	Aggregated Weight
Customer Characteristics	Profession, Employment Situation, Marital Status, Age and Household	0.30
Customer Behavior	Cross-selling, Deposit Portfolio, Average Balance	0.15
Customer Documental Analysis	Rate of Effort, Responsibilities in BP, LTV, Existence of Guarantors	0.50
Other Variables	Environmental Variables (not specifically defined)	0.05

Table 3. Clusters of variables and aggregated weights of the current credit-scoring model

Source: Administrative information.

The information presented in Table 3 improves the understanding of the process because, among other things, it allows the conclusion that the *customer documental analysis*, which includes variables such as *rate of effort* and *LTV*, is the cluster with major impact on credit evaluation.

3.2. Limitations of the current credit-scoring system

Table 3 demonstrates current mortgage risk assessment models applying an unknown number of related criteria that sometimes results in inconsistent conclusions (i.e. unknown variables may be allocated to the *Other Variables* category). It is important to identify major limitations of the current evaluation model, clarify the evaluation mechanisms and introduce transparency in the decision-making process. Figure 2 presents the major limitations of the current credit-scoring system for mortgage loans.

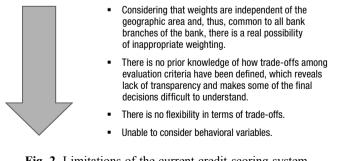


Fig. 2. Limitations of the current credit-scoring system *Source:* Administrative information.

As previously discussed, the limitations of the current credit-scoring system contribute to possible incoherent predictions that should be analyzed. The current mortgage scoring system is based on a "1" to "10" scale where a credit approval takes place when credit scores are between "1" and "5", and a credit refusal occurs when credit scorings are strictly above "5". However, a client may score "1" (i.e. very low-risk), but if the bank is aware of anomalies, such as if a client does not respect his/her commitments, then the mortgage loan should not be approved.

Given that credit risk assessment includes variables that are translated into ratios, and ratios are usually lagged indicators (Ferreira *et al.* 2011), it is important to recognize that results may be poor predictors of future reality. Based on this premise, the following sections describe how the Delphi methodology may be applied to allow trade-off readjustments, and to incorporate the knowledge and experience of bank professionals in the decision-making process. We are confident that our process-oriented framework will result in a more accurate, fairer and more transparent mortgage evaluation system.

4. Methodological framework

4.1. Brief background of the Delphi technique

According to Dalkey and Helmer (1963), Ferreira (2003), Hsu and Sandford (2007), among others, the Delphi technique was developed in the 1950s by Norman Dalkey, Olaf Helmer, and a team of collaborators at the *RAND Corporation* to solve problems for the USA Air Force.

The Delphi technique begins with the development of an individual survey, which should be completed by a number of individuals considered experts on the topic under consideration. As argued by Ferreira and Monteiro Barata (2011: 246), the method is based on "a well-established sequence of successive individual questions supplemented with information and advice, which permits correcting the first stages of the process. [...] it is a tool, which, under certain parameters, enables consensus. [...] and is based on the rational principle that 'n' human minds are better than one when confronting the lack of precise knowledge about a certain subject". In this sense, the technique should allow for consensual and realistic results, and its basic principles are anonymity, controlled feedback, and statistical treatment of the responses. See Figure 3 for a better understanding of the Delphi technique and its operational structure (for further details, see also Dalkey, Helmer 1963; Dalkey 1969; Ferreira 2003; Šečkutė, Pabedinskaitė 2003; Hsu, Sandford 2007; Fernandes 2010; Ferreira, Monteiro Barata 2011).

As previously mentioned, the results of the Delphi method are presented through statistical formulation. As indicated in Ferreira (2003), the results are defined by a function: $G = G_j(I, E, R)$, which reflects the response of a given group G_j to a certain event E, where I is the number of individuals, E is the event space (discrete or continuous), and R is the domain of answers, which is reflected in an estimation for each event and individual of the group. It should be noted, however, that this formulation may be based on different components of statistics, such as measures of central tendency (i.e. mean, median, mode or quartiles) or dispersion (i.e. standard deviation, variance or semi-interquartile amplitude).

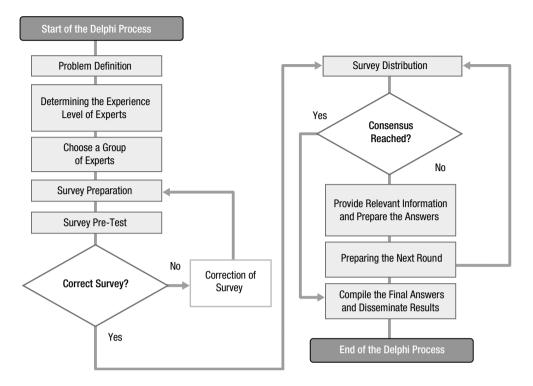


Fig. 3. Structure of the Delphi Method *Source:* Zapata, in *Ferreira* (2003, adap.).

4.2. Strengths and weaknesses of the Delphi technique

As in other methods, the Delphi technique has strengths and weaknesses. Figure 4 presents some of the advantages and shortcomings of the Delphi technique, as suggested in the literature (e.g. Dalkey, Helmer 1963; Dalkey 1969; Ferreira 2003; Šečkutė, Pabedinskaitė 2003; Hsu, Sandford 2007; Fernandes 2010; Ferreira, Monteiro Barata 2011).

Ferreira and Monteiro Barata (2011) describe how the Delphi technique has been applied in a wide range of different areas, such as: politics, economics, public finance, and operations management. It is a tool that allows for the treatment of several different themes, boosting knowledge among the participants through a feedback loop that allows reflection on the early judgments and, when needed, correcting previous answers. The survey is individual and confidential, allowing participants to express themselves without the influence of the organization hierarchy. In accordance with the *Joint Research Centre* (JRC 2011), the Delphi technique may be applied in isolation or associated with other methodologies, and it should be noted that the process not only allows organizations to be able to identify existing problems and provide possible resolutions but also to create corporate strategies based on the knowledge retained from the respondents' answers.

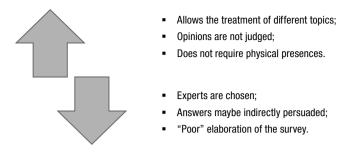


Fig. 4. Advantages and shortcomings of the Delphi method

On the negative side, experts with certain expertise may not be readily available, thus often limiting the scope of the applications. Another negative factor regards the application of the survey, where questions may be misunderstood by the respondents, thus jeopardizing the results simply because the technique does not require the physical presence of the agents involved in the process. Also, the statistical treatment of the answers provided to the respondents after each round may be considered an influencing factor (i.e. an individual may feel forced to answer according to the responses of the group). Lastly, the existence of rounds also means that respondents may no longer wish to participate, either because the survey is always the same or because it becomes time-consuming.

In the next section, we present and discuss the results achieved with a Delphi panel in terms of trade-offs readjustment in a mortgage loan credit-scoring system.

5. Results analysis

This research was conducted after the intervention of the so called "Troika" (i.e. IMF-ECB-EU), which restructured the mortgage loan approval into a more discerning and meticulous process. For convenience, the initial Delphi panel was composed of 15 bank experts (i.e. mortgage loan risk analysts with senior responsibilities), who operate in Santarém, Portugal. As shown in Figure 5, after the first round, the number of panel members was reduced to 13 and, after the second round, only 11 members provided their responses to the survey. Considering that there is no ideal number of experts for the application of the Delphi technique (Ferreira, Monteiro Barata 2011), responses from the 11 members in the final round provide the basis of our analysis.

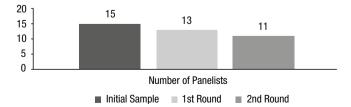


Fig. 5. Number of panel elements per round *Source:* Data collected through the Delphi cpplication.

It should be noted that the reduction of the number of panel members is anticipated in the Delphi methodology. Several factors can cause this reduction (cf. subsection 4.2). However, in our case, the reduction of the number of panel members resulted from the survey being the same in each round (see Appendixes 1 and 2). Moreover, in some cases, there were misunderstandings in the interpretation of the responses (i.e. the sum of the weights exceeded 100%), and, as such, those surveys were eliminated.

5.1. Analysis and interpretation of customer characteristics

The objective of the first part of the survey was to determine the degree of importance given by the panelists to the customers' characteristics, particularly in terms of *profession*, *employment status*, *marital status*, *age* and *household*. Based on data collected from the panel of experts, we found that only two of the five variables are given high importance (*i.e.* the 11 experts determined that *employment situation* (*or status*) (with mean of 11.41% and median of 10%), and *profession* (with mean of 8.82% and median of 8%) are the elements that, in this category, should contribute more to the credit risk analysis) (Table 4).

Variables	Ν	Mean %	Median %	Standard Deviation %	Coefficient of Variation %
Profession	11	8.82	8.0	4.3	0.49
Employment Situation	11	11.41	10.0	6.14	0.54
Marital Status	11	1.68	1.5	1.4	0.83
Age	11	2.09	1.0	2.99	1.43
Household	11	1.36	1.0	1.45	1.07

Table 4. Analysis of customer characteristics

Source: Data collected through the Delphi application.

Based on Table 4, one may assume that *profession* and *employment situation/status* are among the most important criteria due to the fact that job stability supports customers' commitments better (*i.e.* a customer with an "essential" profession (*e.g.* medical doctor), will tend to reveal higher levels of stability).

5.2. Analysis and interpretation of customer behavior

The second part of the survey analyzed customer behavior and considered the following variables: *cross-selling*, *deposit portfolio* and *average balance*. Based on data presented in Table 5, we can estimate the importance of *cross-selling*.

According to the panelists, *cross-selling* is an important factor (mean of 10.59% and median of 10%) (i.e. the greater the portfolio of products that a customer utilizes the greater the potential profit margin for the financial institution). It should be noted, however, that *deposit portfolio* (with mean of 6.05% and median of 5%), and *average bal*-

F. A. F. Ferreira et al. Readjusting trade-offs among criteria in internal ratings of credit-scoring ...

Variables	Ν	Mean %	Median %	Standard Deviation %	Coefficient of Variation %
Cross-selling	11	10.59	10.0	4.16	0.39
Deposit Portfolio	11	6.05	5.0	2.43	0.40
Average Balance	11	7.23	7.5	3.92	0.54

Table 5. Analysis of customer behavior

Source: Data collected through the Delphi application.

ance (with mean of 7.23% and median of 7.5%) should not be neglected, because a client with sizable positive average balance represents a favorable indicator and induces financial capacity to fulfill responsibilities.

5.3. Analysis and interpretation of customer documents

The third part of the survey carries out a documental analysis, particularly in terms of *rate of effort; responsibilities in BP, LTV* and *existence of guarantors*. Table 6 allows us to conclude that the higher impact variable is the *rate of effort*.

Variables	N	Mean %	Median %	Standard Deviation %	Coefficient of Variation %
Rate of Effort	11	19.45	20.0	6.82	0.35
Responsibilities in BP	11	12.45	12.0	4.06	0.33
LTV	11	11.95	10.0	4.25	0.36
Existence of Guarantors	11	3.09	4.0	2.26	0.73

Table 6. Customer documental analysis

Source: Data collected through the Delphi application.

It is widely known that a guarantor is a person or firm that endorses an agreement to guarantee/insure that commitments made by a client will be fulfilled, and assumes liability if the client fails to fulfill those commitments. However, based on Table 6, we may observe that the *existence of guarantors* (with mean of 3.09% and median of 4%) is the variable that experts suggest has the least impact. This observation is supported by the fact that, frequently, guarantors are only associated with credit operations for representing a comfort margin, and not because there is lack of funds from borrowers. The *LTV* is seen as an important factor (with mean of 11.95% and median of 10%). In fact, this variable is essential because a low LTV ratio will facilitate a possible sale in case of default and foreclosure (e.g. auction). Accordingly, the higher the LTV ratio, the greater the importance of the guarantee. The *rate of effort* (with mean of 19.45% and median of 20%) seems to be the most important ratio for the Delphi panelists.

5.4. Analysis and interpretation of the environment

The fourth and final part of the survey analyzed the impact on credit scoring of the economic environment, and is represented by two variables: *economic situation of the country* and *political situation of the country*. It should be noted that the experts find this is an area of minor importance (Table 7).

Variables	N	Mean %	Median %	Standard Deviation %	Coefficient of Variation %
Economic Situation of the Country	11	2.39	1.5	2.8	1.17
Political Situation of the Country	11	1.44	1.0	1.31	0.91

Table 7. Analysis of environmental variables

Source: Data collected through the Delphi application.

Although experts have not attributed great importance to these two variables (i.e. economic and political situation of the country) (with mean of 2.39% and 1.44% and median of 1.5% and 1% respectively), it is worth mentioning that financial institutions will be required to use these factors in analyzing credit risk because of the IMF bringing more restrictive rules for the Portuguese banking system (for more discussion on situational circumstances and non-financial factors, see Avery *et al.* 2004; Grunert *et al.* 2005). The theoretical framework proposed in this study, together with information collected from the application of the Delphi method, allows the development of a modified model for credit risk analysis.

6. Readjustment of weights

Based on the progress achieved with the panel of experts, it is possible to readjust credit scoring weights and develop a modified model for mortgage risk evaluation. For comparison, Table 8 shows the current weights that support the credit evaluation decisions in the target bank, while Table 9 summarizes the results obtained from the Delphi panel.

Variables	Values %
Profession	12.00
Employment Situation	8.00
Marital Status	3.75
Age	2.50
Household	3.75
Cross-selling	10.00

Table 8. Table of current trade-off	lable 8.	able 8 . Table	of	current	trade-off	s
-------------------------------------	----------	-----------------------	----	---------	-----------	---

	End of Table 8
Variables	Values %
Deposit Portfolio	2.50
Average Balance	2.50
Rate of Effort	15.00
Responsibilities in BP	15.00
LTV	15.00
Existence of Guarantors	5.00
Economic Situation of the Country	2.50
Political Situation of the Country	2.50

F. A. F. Ferreira et al. Readjusting trade-offs among criteria in internal ratings of credit-scoring ...

Source: Administrative information.

Table 9. Statistics of the 2nd round

Variables	N	Mean %	Median %	Standard Deviation %	Coefficient of Variation %
Profession	11	8.82	8.0	4.3	0.49
Employment Situation	11	11.41	10.0	6.14	0.54
Marital Status	11	1.68	1.5	1.4	0.83
Age	11	2.09	1.0	2.99	1.43
Household	11	1.36	1.0	1.45	1.07
Cross-selling	11	10.59	10.0	4.16	0.39
Deposit Portfolio	11	6.05	5.0	2.43	0.40
Average Balance	11	7.23	7.5	3.92	0.54
Rate of Effort	11	19.45	20.0	6.82	0.35
Responsibilities in BP	11	12.45	12.0	4.06	0.33
LTV	11	11.95	10.0	4.25	0.36
Existence of Guarantors	11	3.09	4.0	2.26	0.73
Economic Situation of the Country	11	2.39	1.5	2.8	1.17
Political Situation of the Country	11	1.44	1.0	1.31	0.91

Source: Data collected through the Delphi application.

As previously described, credit scoring allows us to calculate scores between "1" and "10". Given a score between "1" and "5", the credit decision should be *favourable*; otherwise the credit decision should be *unfavourable*. Nonetheless, one should bear in mind that, when analyzing variable-by-variable, each client generates different results. Therefore, considering the existence of partial ratings, Table 10 provides a few guide-

lines/considerations that a financial institution may follow in order to calculate accurate partial (and overall) scores.

As may be easily deduced, the final (or overall) score corresponds to the sum of the partial weighted scores. As such, for each variable there is a weight which will influence the final decision. Consequently, we must explain that, depending on each variable, the assessments may change. Table 11 presents the trade-offs of both systems, which facilitates a direct comparison.

Rate of Effort	LTV	Cross-Selling
Favorable	Favorable	Customer who holds several financial products
< 35 %	< 50 %	and households his/her salary in the institution
Score 1–3	Score 1–2	Score 1–3
Favorable	Favorable	Customer who holds a single bank account
[35%–45%]	[50%–90%]	and households his/her salary in the institution
Score 4–5	Score 3–5	Score 4–5
Unfavourable	Unfavourable	Customer who does not have any relationship
> 45%	> 90%	with the institution
Score 6–10	Score 6–10	Score 6–10

Table	10.	Examples	of partial	ratings
-------	-----	----------	------------	---------

Source: Administrative information.

Variables	Ν	Standard Values %	Delphi Mean Values %
Profession	11	12.00	8.82
Employment Situation	11	8.00	11.41
Marital Status	11	3.75	1.68
Age	11	2.50	2.09
Household	11	3.75	1.36
Cross-selling	11	10.00	10.59
Deposit Portfolio	11	2.50	6.05
Average Balance	11	2.50	7.23
Rate of Effort	11	15.00	19.45
Responsibilities in BP	11	15.00	12.45
LTV	11	15.00	11.95
Existence of Guarantors	11	5.00	3.09
Economic Situation of the Country	11	2.50	2.39
Political Situation of the Country	11	2.50	1.44

Table 11. Standard trade-offs vs. Delphi trade-offs

Source: Administrative information and data collected through the Delphi application.

Based on the information in Table 11, the more pronounced variations between the two models are associated with variables that have more weight in the final decision, and it

should be highlighted that experts give more emphasis to variables such as the *rate of effort*. The "new" or modified model is tested in the following section.

7. Testing the "New" model

Mortgage loan data are used in testing the "new" model. For testing purposes, Table 12 presents information from an anonymous client.

Before readjusting the weights, it is necessary to know how the bank under analysis obtains the values of the partial ratings. Table 13 demonstrates the mechanism used, which is based on the information provided by the bank's customers.

Profession	Customer with a profession in a stable industry	
Employment Status	Customer with three years of permanent employment	
Marital Status	Single customer	
Age	25–35	
Household	1 Element	
Average Balance	[0-1000€]	
Deposit Portfolio	[2.500€-25.000€[
Rate of Effort	34.60%	
Responsibilities in BP	Without other responsibilities	
LTV	77.78%	
Existence of Guarantors	No	

Table 12. Data from an anonymous customer

Source: Administrative information.

Variables	Categories	Scoring	Decision
		1–5	Favourable
Profession	Sector: Primary, Secondary, Tertiary	6–10	Unfavourable
Employment Status	Effective	1–2	Favourable
	Temporary	3–4	
	Unemployed	6–10	Unfavourable
M . 1 . 1		1–5	Favourable
Marital Status	Single, Married, Divorced, Widower	6–10	Unfavourable

 Table 13. Institutional analysis of mortgage loans (partial table)

Variables	Categories	Scoring	Decision
	< 24 Years	1	
	25–35 Years	2	Favourable
Age	36–50 Years	3–5	
	> 51 Years	6–10	Unfavourable
	1 Element	1	
Household	2–4 Elements	2-5	Favourable
	> 5 Elements	6–10	Unfavourable
	Customer who holds several financial products and households his/her salary in the institution	1–3	Favourable
Cross-selling	Customer who holds a single bank account and households his/her salary	4–5	
	Customer who does not have any relationship with the institution	6–10	Unfavourable
	> 100.000€	1	
	[50.000€−100.000€]	2	Favourable
Deposit Portfolio	[25.000€–50.000€[3	Favourable
	[2.500€-25.000€[4–5	
	< 2.500€	6–10	Unfavourable
	> 1.000€	1–2	Favourable
Average Balance	[0–1000€]	3–5	
	< 0€	6–10	Unfavourable
	< 35%	1-2	Favourable
Rate of Effort	[35%-45%]	3–5	
	> 45%	6–10	Unfavourable
	Without responsibilities	1	Favourable
Responsibilities in BP	With responsibilities but without incident	2-5	
III DI	With responsibilities and incident	6–10	Unfavourable
	< 50%	1–2	F 11
LTV	[50%-90%]	3–5	Favourable
	> 90%	6–10	Unfavourable
Existence of	Yes	1–5	Favourable
Guarantors	No	6–10	Unfavourable

Table 13 continued

F. A. F. Ferreira et al. Readjusting trade-offs among criteria in internal ratings of credit-scoring ...

			End of Tuble 15
Variables	Categories	Scoring	Decision
Economic	Stable	1–5	Favourable
Situation of the Country	Unstable	6–10	Unfavourable
Political Situation	Stable	1–5	Favourable
of the Country	Unstable	6–10	Unfavourable

End of Table 13

Source: Administrative information.

Although not in its entire form, Table 13 allows the identification of partial ratings based on the existence of different categories for all evaluation criteria (i.e. variables). Table 14 allocates information provided in Table 12 to the categories presented in Table 13. This procedure facilitates obtaining partial ratings according to the current system of the bank.

Variables	Categories	Scores
Profession	Tertiary Sector	3
Employment Status	Permanent employment (3 Years)	2
Marital Status	Single	1
Age	25–35 Years	2
Household	1 Element	1
Cross-Selling	Customer who holds a single bank account and households his/her salary	4
Deposit Portfolio	[2.500€-25.000€[4
Average Balance	[0−1000€]	3
Rate of Effort	< 35%	2
Responsibilities in BP	Without responsabilities	1
LTV	[50%-90%]	4
Existence of Guarantors	No	6
Economic Situation of the Country	Stable with difficulties	4
Political Situation of the Country	Stable	3

Table 14. Results of the institutional analysis of mortgage loans

Source: Administrative information.

The data presented in Table 14 reflect the considerations made in terms of pre-established weights. However, in order to compare the results obtained from the current and "new" models, Table 15 presents a few examples of partial scores calculation, which is anchored in values administratively defined by the bank and considers the trade-offs presented in Table 11.

Variables	Anchored Values Administratively Defined	Current Model	"New" Model
Profession	3→50	$50 \cdot 0.12 = 6$	$50 \cdot 0.0882 \cong 4$
Cross-Selling	4→40	$40 \cdot 0.10 = 4$	$40 \cdot 0.1059 \cong 4$
[]	[]	[]	[]
Rate of Effort	2→62.50	$62.50 \cdot 0.15 = 9$	62.50 · 0.1945 ≅ 12
LTV	4→70	$70 \cdot 0.15 = 11$	70 · 0.1195 ≅ 8

Table 15. Score calculation (based on anchored values administratively defined)

 \rightarrow Administrative Decision.

Source: Administrative information and data collected through the Delphi application.

As can be observed, partial scores are obtained multiplying the anchored values previously defined by the bank administration by the respective trade-off. As such, a partial score is calculated for each variable, and the sum of all partial scores will correspond to an overall score on which the final decision will rely. Table 16 illustrates the partial and overall scores defined for both evaluation systems (i.e. current and "new").

	Ν	Current Model	"New" Model
Profession	11	6	4
Employment Status	11	6	9
Marital Status	11	4	2
Age	11	3	3
Household	11	4	1
Cross-Selling	11	4	4
Deposit Portfolio	11	1	2
Average Balance	11	1	3
Rate of Effort	11	9	12
Responsibilities in BP	11	15	12
LTV	11	11	8
Existence of Guarantors	11	1	1
Economic Situation of the Country	11	3	3
Political Situation of the Country	11	3	2
Total	-	71	66

Table 16. Trade-Offs Readjustment (Current vs. "New")

Source: Administrative information and data collected through the Delphi application.

For our particular application of credit risk evaluation, the current model has an overall score of 71 points, while the "new" modified model has an overall score of 66 points. This means that the "new" model tends to be more "*cautious/demanding*" (according to the panel members) in terms of the credit approval. Figure 6 allows observing the approval thresholds and associated results obtained.

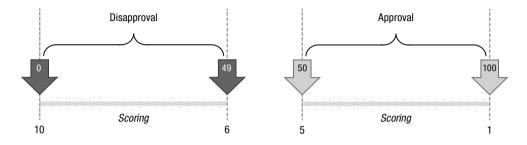


Fig. 6. Overall scores and approval thresholds

Considering that Figure 6 reflects the level of risk of default of a mortgage credit transaction, the credit disapproval should take place when the overall score is between "0" to "49" points (which corresponds to the interval from 6 to 10). For approval, the overall score should be between 50 and 100 points (which corresponds to the interval from 1 to 5). For a complete analysis, one should bear in mind that if the sum of points is set to "0", the level of risk is high, resulting in a final result of "10". As previously discussed, both models indicate a possible approval of the credit application under analysis. However, while the current evaluation model offers a final result closer to "3", the "new" model offers a final result closer to "4", which represents, again, more caution in terms of credit approval (Figure 7).

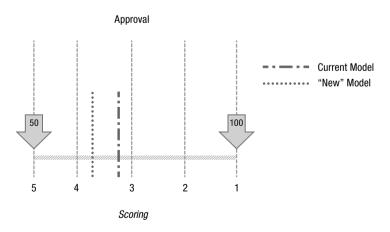


Fig. 7. Overall scores and final results

8. Final conclusions and future research

Mortgage loans are the most highly sought financial product by families in the Portuguese banking system. Because banks have been losing access to money and mediumand long-term debt markets, they have been forced to impose severe restrictions on access to credit, namely in terms of mortgage loans. Therefore, mortgage loans risk evaluation is important and becoming even more important in the future with higher credit underwriting standards. From this viewpoint, remarkable progress has occurred over the past decades in terms of credit risk modeling. However, despite the strengths and widespread application of the current methodologies, models, techniques and/or simple applications, each has specific drawbacks where clarification is required on a number of issues, namely in terms of transparency in the way trade-offs among evaluation criteria are made explicit. Considering this, our use of a Delphi application allows possible readjustment of trade-offs among evaluation criteria, and provides decision makers with a fairer and more transparent mortgage risk evaluation system. Our proposed evaluation system revealed to be more "cautious/demanding" (according to the panel members) in terms of the credit approval, which is in accordance with the Basel directives

In broader terms, the results achieved by our Delphi application are encouraging. Nevertheless, our framework is not without its limitations. In particular, difficulties in accessing confidential information (e.g. evaluation criteria weights) have been noted. It should also be emphasized that our analysis represents a process-oriented application and, because participants operate in a specific geographical area, results should not be extrapolated. Nonetheless, these limitations were not prohibitive factors in carrying out our analysis and, as a complementary process, we recommend conducting: (1) a different panel study in a different country (e.g. Greece, Ireland, Italy and/or Spain); and (2) a survey to receive feedback from more than just a few panelists. We believe that possible improvements will aid in strengthening the potential and interest of our proposal.

References

Altman, E.; Saunders, A. 1998. Credit risk measurement: developments over the last 20 years, *Journal of Banking & Finance* 21(11/12): 1721–1742. http://dx.doi.org/10.1016/S0378-4266(97)00036-8

Avery, R.; Calem, P.; Canner, G. 2004. Consumer credit scoring: do situational circumstances matter?, *Journal of Banking & Finance* 28(4): 835–856. http://dx.doi.org/10.1016/j.jbankfin.2003.10.009

Banco de Portugal. 2011a. *Cliente Bancário: Crédito à Habitação* [online], [cited April 2011]. Available from Internet: http://clientebancario.bportugal.pt/pt-PT/ProdutosBancarios/Creditoa-Habitacao/Paginas/default.aspx

Banco de Portugal. 2011b. *Cliente Bancário: Responsabilidades de Crédito* [online], [cited April 2011]. Available from Internet: http://clientebancario.bportugal.pt/pt-PT/Responsabilidadesde-Credito/ParticipantesnaCRC/Paginas/default.aspx

Constantino, R. 2011. O programa de reajustamento: o sector bancário português, *InforBanca* 89: 13–14.

Crook, J.; Edelman, D.; Thomas, L. 2007. Recent developments in consumer credit risk assessment, *European Journal of Operational Research* 183(3): 1447–1465. http://dx.doi.org/10.1016/j.ejor.2006.09.100

Dalkey, N. 1969. *The Delphi Method: An Experimental Study of Group Opinion*. United States Air Force Project Rand: Rand Santa Monica Company [online], [cited June 2011]. Available from Internet: http://www.rand.org/content/dam/rand/pubs/research_memoranda/2005/RM5888.pdf.

Dalkey, N.; Helmer, O. 1963. An experimental application of the Delphi method to the use of experts, *Management Science* 9(3): 458–467 [cited June 2011]. Available from Internet: http://www.jstor.org/pss/2627117

Doumpos, M.; Kosmidou, K.; Baourakis, G.; Zopounidis, C. 2002. Credit risk assessment using a multicriteria hierarchical discrimination approach: a comparative analysis, *European Journal of Operational Research* 138(2): 392–412. http://dx.doi.org/10.1016/S0377-2217(01)00254-5

Doumpos, M.; Zopounidis, C. 2001. Assessing financial risks using a multicriteria sorting procedure: the case of country risk assessment, *Omega* 29(1): 97–109. http://dx.doi.org/10.1016/S0305-0483(00)00028-1

Fernandes, G. 2010. Aplicação da metodologia Delphi na definição de estratégias de gestão territorial, in *Proceedings of the 16th APDR Congress*. University of Madeira, 1826–1849.

Ferreira, F. 2003. *Inovação Tecnológica no Sistema Financeiro Português: Evolução e Perspectivas.* 1st ed. Coimbra: Pé de Página Editores.

Ferreira, F.; Monteiro Barata, J. 2011. A snapshot of the Portuguese e-banking activity: insights and a conceptual framework to allocate strategic hindrances, *International Journal of Electronic Business* 9(3): 238–254. http://dx.doi.org/10.1504/IJEB.2011.042544

Ferreira, F.; Santos, S.; Rodrigues, P. 2011. Adding value to bank branch performance evaluation using cognitive maps and MCDA: a case study, *Journal of the Operational Research Society* 62(7): 1320–1333. http://dx.doi.org/10.1057/jors.2010.111

Grunert, J.; Norden, L.; Weber, M. 2005. The role of non-financial factors in internal credit ratings, *Journal of Banking & Finance* 29(2): 509–531. http://dx.doi.org/10.1016/j.jbankfin.2004.05.017

Hsu, C.; Sandford, B. 2007. The Delphi technique: making sense of consensus, *Practical Assessment, Research and Evaluation* 12(10): 1–18 [online], [cited June 2011]. Available from Internet: http://pareonline.net/pdf/v12n10.pdf

Ince, H.; Aktan, B. 2009. A comparison of data mining techniques for credit scoring in banking: a managerial perspective, *Journal of Business Economics and Management* 10(3): 233–240. http://dx.doi.org/10.3846/1611-1699.2009.10.233-240

JRC – Joint Research Centre/European Commission. 2011. *Delphi Survey* [online], [cited July 2011]. Available from Internet: http://forlearn.jrc.ec.europa.eu/guide/2_scoping/meth_Delphi.htm

Lima, S.; Vaz, M.; Baptista, M.; Ramos, A.; Leitão, M.; Cunha, M. 1995. *Operações Bancárias II* 6th ed. IFB – Instituto Formação Bancária, Lisbon.

Lopez, J.; Saidenberg, M. 2000. Evaluating credit risk models, *Journal of Banking & Finance* 24(1): 151–165. http://dx.doi.org/10.1016/S0378-4266(99)00055-2

Mačerinskienė, I.; Ivaškevičiūtė, L. 2008. The evaluation model of a commercial bank loan portfolio, *Journal of Business Economics and Management* 9(4): 269–277. http://dx.doi.org/10.3846/1611-1699.2008.9.269-277

Mari, C.; Renò, R. 2005. Credit risk analysis of mortgage loans: an application to the Italian market, *European Journal of Operational Research* 163(1): 83–93. http://dx.doi.org/10.1016/j.ejor.2003.12.007 Šečkutė, L.; Pabedinskaitė, A. 2003. Application of forecasting methods in business, *Journal of Business Economics and Management* 4(2): 144–157. http://dx.doi.org/10.1080/16111699.2003.9636048

Suhobokov, A. 2007. Application of Monte Carlo simulation methods in risk management, *Journal of Business Economics and Management* 8(3): 165–168. http://dx.doi.org/10.1080/16111699.2007.9636165

Thomas, L. 2009. Modelling the credit risk for portfolios of consumer loans: analogies with corporate loan models, *Mathematics and Computers in Simulation* 79(8): 2525–2534. http://dx.doi.org/10.1016/j.matcom.2008.12.006

Twala, B. 2010. Multiple classifier application to credit risk assessment, *Expert Systems with Applications* 37(4): 3326–3336. http://dx.doi.org/10.1016/j.eswa.2009.10.018

Wang, G.; Hao, J.; Mab, J.; Jiang, H. 2011. A comparative assessment of ensemble learning for credit scoring, *Expert Systems with Applications* 8(1): 223–230. http://dx.doi.org/10.1016/j.eswa.2010.06.048

Yu, L.; Wang, S.; Lai, K. 2009. An intelligent-agent-based fuzzy group decision making model for financial multicriteria decision support: the case of credit scoring, *European Journal of Operational Research* 195(3): 942–959. http://dx.doi.org/10.1016/j.ejor.2007.11.025

F. A. F. Ferreira et al. Readjusting trade-offs among criteria in internal ratings of credit-scoring ...

APPENDIXES

Appendix 1: Delphi Survey – Round 1



Contact: 070117037@esg.ipsantarem.pt

Obs.: The present survey is composed of a single table and respective items. To ensure the anonymity of institutions and individuals involved, all statements provided, and their statistical treatment, will be fully confidential.

In terms of mortgage loan risk evaluation, what is the degree of importance (i.e. weight) that you give to each one of the following criteria? [From 1 to 100 (1 = Very minor importance, 50 = Moderate importance and 100 = Extreme importance), mark your preference for each criterion. Please, note that the sum of the weights should be 100%].

Area	Criteria	Degree of Importance %
Analysis of Customer Characteristics	- Profession	
	– Employment Status	
	- Marital Status	
	- Age	
	- Household	
Analysis of Customer Behavior	- Cross-selling	
	– Deposit Portfolio	
	- Average Balance	
Analysis of Customer Documents	 Rate of Effort 	
	- Responsibilities in BP	
	– LTV	
	- Existence of Guarantors	
Analysis of the Environment	- Economic Situation	
	- Political Situation	
	Total:	100%

End of Survey

Thank You for Your Cooperation!

Appendix 2: *Delphi Survey – Round 2*

Escola Superior de Gestão e Tecnologia [IPSantarém] DELPHI SURVEY (ROUND 2)

Contact: 070117037@esg.ipsantarem.pt

In terms of mortgage loan risk evaluation, what is the degree of importance (i.e. weight) that you give to each one of the following criteria? [From 1 to 100 (1 =Very minor importance, 50 = Moderate importance and 100 = Extreme importance), mark your preference for each criterion. Please, note that the sum of the weights should be 100%].

Area	- Criteria -	Degree of Importance %			
		Round 1			
		Mean	Median	Standard Deviation	Round 2
Analysis of Customer Characteristics	- Profession	8.31	6.5	5.97	
	– Employment Status	10.69	10	5.45	
	– Marital Status	2.62	2	1.98	
	– Age	3.54	3	2.57	
	– Household	2.27	2	1.88	
Analysis of Customer Behavior	- Cross-selling	11.27	10	4.27	
	– Deposit Portfolio	5.92	5	1.93	
	– Average Balance	6.46	6	2.5	
Analysis of Customer Documents	- Rate of Effort	15.65	12.5	7.59	
	– Responsibilities in BP	9.31	10	4.07	
	– LTV	13.81	10	3.79	
	- Existence of Guarantors	3.77	5	2.83	
Analysis of the Environment	– Economic Situation	3.81	3	2.69	
	- Political Situation	2.57	2	2.25	
	Total:	_	_	_	100%

End of Survey

Thank You for Your Cooperation!

Fernando A. F. FERREIRA is an Adjunct Professor and Vice President of the Scientific Council at the School of Management and Technology of the Polytechnic Institute of Santarém, Portugal, and Adjunct Research Professor at the University of Memphis, TN, USA. He holds a PhD in Quantitative Methods Applied to Economics and Management from the University of Algarve, Portugal. In 2009, he was granted with a *Calouste Gulbenkian Foundation* fellowship for Post-Doctoral studies at the Fogelman College of Business and Economics of the University of Memphis. He has authored books, book chapters, peer-reviewed papers and made many conference presentations. His research interests include multiple criteria decision analysis and integrated systems for performance measurement in the banking sector.

Ronald W. SPAHR is a Professor and Former Chairman in the Department of Finance, Insurance and Real Estate of the Fogelman College of Business and Economics of the University of Memphis, TN, USA. He received his PhD and MBA from the University of Wisconsin-Madison, MS in Operations Management from the University of Southern California and BS in Mechanical Engineering from South Dakota State University. Previously, he was the National City Bank Distinguished Professor of Banking and Finance at the University of Illinois, Belk Distinguished Professor of Finance at the University of North Carolina and Professor of Finance at the University of Wyoming. He has also lectured at a number of European universities.

Irina F. M. D. GAVANCHA is a bank analyst who works at Caixa Geral de Depósitos (one of the top-five banks in Portugal). Her major research interests include credit risk analysis in mortgage loans.

Amali ÇIPI is a Lecturer at the University of Vlora "Ismail Qemali", Albania. She received her MBA from the University of Tirana, Albania and University of Nebraska, NE, USA. Currently, she is a PhD student at the University of Tirana. Her main research interests include corporate governance practices and applications of the Delphi technique. She has authored peer-reviewed papers and some of her works have been presented in international conferences.