

A Subgrid Stabilized Method for Navier-Stokes Equations with Nonlinear Slip Boundary Conditions

Xiaoxia Dai and Chengwei Zhang

School of Computing Science, Zhejiang University City College 310015 Hangzhou, China E-mail(corresp.): zhangcw@zucc.edu.cn E-mail: daixiaoxia@zucc.edu.cn

Received March 21, 2020; revised August 28, 2021; accepted August 29, 2021

Abstract. In this paper, we consider a subgrid stabilized Oseen iterative method for the Navier-Stokes equations with nonlinear slip boundary conditions and high Reynolds number. We provide one-level and two-level schemes based on this stability algorithm. The two-level schemes involve solving a subgrid stabilized nonlinear coarse mesh inequality system by applying m Oseen iterations, and a standard one-step Newton linearization problems without stabilization on the fine mesh. We analyze the stability of the proposed algorithm and provide error estimates and parameter scalings. Numerical examples are given to confirm our theoretical findings.

Keywords: Navier-Stokes equations, nonlinear slip boundary conditions, subgrid stabilization, two-level method, error estimate.

AMS Subject Classification: 65M12; 65M15; 65M60.

1 Introduction

We consider the approximations for steady, incompressible Navier-Stokes equations:

$$\begin{aligned} -\nu\Delta u + (u\cdot\nabla)u + \nabla p &= f & \text{in } \Omega, \\ \text{divu} &= 0 & \text{in } \Omega, \end{aligned}$$
 (1.1)

where u is the velocity, p is the pressure, f is the given body force, $\Omega \subset \mathbb{R}^2$ is an open bounded domain with sufficiently smooth boundary $\partial \Omega$, and ν is the viscosity of the fluid. The Reynolds number for this problem can be defined

Copyright © 2021 The Author(s). Published by Vilnius Gediminas Technical University This is an Open Access article distributed under the terms of the Creative Commons Attribution License (http://creativecommons.org/licenses/by/4.0/), which permits unrestricted use, distribution, and reproduction in any medium, provided the original author and source are credited.

as $Re := UL/\nu$, where U is a characteristic velocity and L is a characteristic length.

The equations (1.1) are completely specified with an appropriate boundary condition for the velocity u. In this paper, we consider the following nonlinear slip boundary conditions:

$$u = 0$$
 on Γ_0 , $u_{\mathbf{n}} = 0$, $|\sigma_{\tau}(\mathbf{u})| \le g$ on Γ_1 , (1.2)

where $\partial \Omega = \Gamma_0 \cup \Gamma_1$. We set the usual Dirichlet boundary condition on Γ_0 and slip, non-leak boundary condition on Γ_1 , respectively. For simplicity, we suppose $meas(\Gamma_0) \neq 0$, $meas(\Gamma_1) \neq 0$ and $\Gamma_0 \cap \Gamma_1 = \emptyset$. Here and what follows, the unit outer normal of the boundary is expressed by **n**. If *a* is a vector defined on the boundary, then $a_{\mathbf{n}} = a \cdot \mathbf{n}$ is the normal component of *a*, and $a_{\tau} = a \cdot \tau$ is the tangential component of *a*; $\sigma_{\tau}(u) = \nu \frac{\partial u_{\tau}}{\partial \mathbf{n}}$ is the tangential component of stress vector σ ; *g* is a given positive function on Γ_1 . These boundary conditions can be found in [8,9,10] where some problems in hydrodynamics are investigated.

We notice that the velocity-pressure variational formulation (1.1)-(1.2) is the variational inequality of the second kind. Some numerical results have been obtained for these variational inequalities [12, 13, 19, 20, 21, 28]. There are two main challenges in solving this problem. First, the velocity u and pressure p are coupled by the incompressible constraint divu = 0, which brings a saddle problem [2, 5, 6]. A popular approach to solve this situation is to relax the incompressible constraint to obtain a pseudo-compressible system. There are many ways of implementing this technique, such as penalty method [4, 17], pressure stabilization method [14] and the projection method [11]. Second, the problem involves nonlinear terms, including $(u \cdot \nabla)u$ and slip boundary conditions. For $(u \cdot \nabla)u$, we usually use linearization method such as Newton method [3], twolevel method [16, 20] and other methods. In [18], the Uzawa iteration is used to handle the slip boundary conditions, which is also transformed into the saddle point problem by using the augmented Lagrangian approach [5].

The main idea of the two-level method is first to solve the fully nonlinear problem on a coarse grid, and then solve a linear problem on fine grid to correct the solution. Both theoretical analysis and numerical examples show that this method is very efficient [16, 20]. However, the nonlinear system may fail to converge on the coarse mesh when we use standard two-level method to solve high Reynolds number problems [7, 22]. Therefore, the stabilization strategies need to be combined.

There are many stabilization methods for solving high Reynolds number problems, including the subgrid stabilization methods, the defect-correct methods, the variational multiscale methods and so on. The subgrid method first divides the approximation space into resolved scales and subgrid scales and then modifies the Galerkin approximation, using an asymptotically consistent artificial diffusion term on the subgrid scales [15, 22, 26]. The defect-correct method achieves stabilization by several correction steps after the initial defect step [20,21,25]. The key idea of the variational multiscale method is to decompose the flow scale and design the large scale by projection into approximate subspaces [27]. Shang [22] proposed a two-level subgrid stabilized Oseen iterative method for steady Naiver-Stokes. In this method, a subgrid scale model based on an elliptic projection of the velocity is utilized to stabilize the numerical form of the incompressible Navier-Stokes equations on a coarse grid, and then a linear problem that the convection term is fixed by the coarse grid solution which is solved on the fine grid. Both theoretical analysis and numerical examples show that the method can efficiently simulate the high Reynolds number flows.

In this paper, based on the one-level scheme we develop a two-level subgrid stabilized Oseen iterative method for the Navier-Stokes equations with nonlinear slip boundary conditions. The first step solves a small variational inequality based on an elliptic projection of the velocity on the coarse mesh. The second step solves a large linearization correction problem with nonlinear slip boundary conditions on the fine mesh in term of Newton iteration. We obtain the following error estimate for two-level solution (u^h, p^h) :

$$|u - u^{h}|_{1} + ||p - p^{h}||_{0} \le c(h + H^{2} + \theta^{2} + ||u - v_{h}||_{L^{2}(\Gamma_{1})}^{\frac{1}{2}}),$$

where H is the coarse grid, h is the fine grid, and θ is the stabilization parameter. Compared to the well-known two-level methods, our method can simulate high Reynolds number flows with nonlinear slip boundary conditions. Compared to the two-level defect-correction stabilization method [20], there are two main differences between them. Firstly, our method only applies the subgrid stabilization method on coarse grid, while the method [20] applies the artificial viscosity stabilized method on both coarse and fine grids. Secondly, our method uses an elliptic projection to establish the subgrid stabilization model, while the method [20] adopts L^2 -projection and an artificial viscosity term to achieve stabilization. Compared to the two-level subgrid stabilized Oseen iterative method for steady Naiver-Stokes [22], our method can work well for flows with nonlinear slip boundary conditions.

The rest of the paper is organized as follows. In Section 2, we will introduce some notations and recall some results for Navier-Stokes equations with nonlinear slip boundary conditions. In Section 3, we give the concrete schemes of one-level subgrid stabilized Oseen iterative method based on an elliptic projection of the velocity for Navier-Stokes equations and obtain the stability and error estimates. Two-level subgrid stabilized Oseen iterative method is presented and analyzed in Section 4. The numerical results are presented in Section 5. Finally, we give some conclusions in the last section.

2 Preliminaries

We first introduce some notations in this section. Let $H_0^1(\Omega)$ be the standard *Sobolev* space (see [1]) equipped with the usual norm $\|\cdot\|_1$. We use $|\cdot|_1$ for its semi-norm. Let V, Q and V_0 be defined by

$$V = \{ v \in H^1(\Omega)^2, v |_{\Gamma_0} = 0, v \cdot n |_{\Gamma_1} = 0 \},\$$
$$Q = \{ q \in L^2(\Omega), \int_{\Omega} q dx = 0 \}, \ V_0 = H^1_0(\Omega)^2.$$

The scalar product and norm in Q are denoted by the usual $L^2(\Omega)$ inner product and $\|\cdot\|$ respectively. Next we introduce the bilinear forms:

$$\begin{split} a(u,v) &= \nu \int_{\Omega} \nabla u \cdot \nabla v dx, \quad \forall \; u,v \in V, \\ d(v,q) &= -\int_{\Omega} \mathrm{div} v q dx, \qquad \forall \; v \in V, q \in Q \end{split}$$

and for the treatment of the convective term in Equation (1.1), the following trilinear form is also considered:

$$b(u, v, w) = \int_{\Omega} (u \cdot \nabla) v \cdot w dx, \quad \forall u, v, w \in V.$$

This form is well defined and continuous on these spaces (see [24]). The following estimates will be used repeatedly in the sequel, see [23, 24] and the references therein:

$$b(u, v, w) = -b(u, w, v), \qquad \forall u, v, w \in V,$$
(2.1)

$$b(u, v, w) \le N|u|_1|v|_1|w|_1, \quad \forall u, v, w \in V,$$
(2.2)

where

$$N = \sup_{u,v,w \in V} \frac{b(u,v,w)}{|u|_1 |v|_1 |w|_1}.$$

Based on the above expression, the velocity-pressure variational formulation for (1.1)-(1.2) can be converted to the variational inequality of the second kind:

$$\begin{cases} a(u, v - u) + b(u, u, v - u) + d(v - u, p) + j(v_{\tau}) \\ -j(u_{\tau}) \ge (f, v - u), \forall v \in V, \\ -d(u, q) = 0, \forall q \in Q, \end{cases}$$
(2.3)

where $j(v) = \int_{\Gamma_1} g|v| ds$. In order to guarantee the well-posedness of the problems (2.3), we should assume the LBB condition holds:

$$\beta \|q\| \le \sup_{0 \ne v \in V} \frac{d(v,q)}{|v|_1}.$$

Then the existence and uniqueness theorem of the solution to the problem (2.3) is as follows(see [17]):

Theorem 1. Let the condition hold

$$\frac{4\kappa N(\|f\|+\|g\|_{L^2(\Gamma_1)})}{\nu^2} < 1,$$

where $\kappa > 0$ satisfies

$$|(f,v) - j(v_{\tau})| \le \kappa (||f|| + ||g||_{L^{2}(\Gamma_{1})})|v|_{1},$$

then the problem (2.3) admits a unique solution u such that

$$|u|_{1} \leq \frac{2\kappa}{\nu} (||f|| + ||g||_{L^{2}(\Gamma_{1})}),$$
(2.4)

Remark 1. From the condition of Theorem 1, we can see that when the Reynolds number is high, i.e. ν is very small, it will bring some difficulties to the solution. However, as long as the body force f, the function g and boundary Γ_1 are properly adjusted, the existence of the solution can be guaranteed. In our last numerical example, when the Reynolds number is high, we indeed encounter non-convergence. This non-convergence may be due to the need for stabilization, but the other may be caused by the nonexistence of the solution. However, we adjust the function g and Γ_1 , and finally solve the problem successfully.

To present the subgrid stabilization method, we first consider the usual finite element approximation to (1.1)–(1.2), which can be described as follows. Assume that V_{μ} and Q_{μ} (here $\mu = H, h$ with H > h) are the finite element subspaces of V and Q. We make some assumptions. For each $(u, p) \in V \times Q$, there exists an approximation $(\pi_{\mu}u, \rho_{\mu}p) \in V_{\mu} \times Q_{\mu}$ such that

$$|u - \pi_{\mu}u|_{1} \le c\mu ||u||_{2}, \quad ||p - \rho_{\mu}p|| \le c\mu ||p||_{1}.$$
(2.5)

We shall always assume that the following discrete LBB condition holds:

$$\beta_0 \|q_\mu\| \le \sup_{0 \ne v_\mu \in V_\mu} \frac{d(v_\mu, q_\mu)}{|v_\mu|_1}.$$
(2.6)

Then the usual finite element approximation (u_{μ}, p_{μ}) is calculated by solving the nonlinear system: find $(u_{\mu}, p_{\mu}) \in V_{\mu} \times Q_{\mu}$ such that

$$\begin{cases} a(u_{\mu}, v_{\mu} - u_{\mu}) + b(u_{\mu}, u_{\mu}, v_{\mu} - u_{\mu}) + d(v_{\mu} - u_{\mu}, p_{\mu}) \\ + j(v_{\tau\mu}) - j(u_{\tau\mu}) \ge (f, v_{\mu} - u_{\mu}), \quad \forall v_{\mu} \in V_{\mu}, \\ -d(u_{\mu}, q_{\mu}) = 0, \quad \forall q_{\mu} \in Q_{\mu}. \end{cases}$$

3 One-level subgrid stabilization method

In this section, we give the concrete schemes of one-level subgrid stabilized Oseen iterative method based on an elliptic projection of the velocity for Navier-Stokes equations with nonlinear slip boundary. We assume that $T^{\mu}(\Omega) = \{K\}$ is a shape-regular triangulation of Ω with the mesh size μ . Then we introduce the elliptic projection operator $\Pi_{\mu} : V \to R_1 = \{v \in H_0^1(\Omega)^d : v |_K \in (P_1)^d, \forall K \in T^{\mu}(\Omega)\}$ which is defined as [26]:

$$(\nabla \Pi_{\mu} u, \nabla v) = (\nabla u, \nabla v), \forall u \in V, \ v \in R_1,$$

and has the following property

$$|\Pi_{\mu}v|_{1} \le |v|_{1},\tag{3.1}$$

here P_1 is the space of polynomials of degree less than or equal to one.

Based on this projection operator, we can define the subgrid stabilization term as

$$G(u, v) = \theta(\nabla (I - \Pi_{\mu})u, \nabla (I - \Pi_{\mu})v)$$

$$= \theta(\nabla u, \nabla v) - \theta(\nabla \Pi_{\mu}u, \nabla v), \forall u, v \in V,$$
(3.2)

where $\theta > 0$ is a user-defined stabilization parameter whose value will be mentioned in the following.

By combining the stabilization term (3.2) and applying the Oseen iterative method to deal with nonlinear term, we give the following one-level subgrid stabilization method for Navier-Stokes equations with nonlinear slip boundary: find an iterative solution $(u_{\mu}^{n}, p_{\mu}^{n}) \in V_{\mu} \times Q_{\mu}$ such that

$$\begin{cases} a(u_{\mu}^{n}, v_{\mu} - u_{\mu}^{n}) + b(u_{\mu}^{n-1}, u_{\mu}^{n}, v_{\mu} - u_{\mu}^{n}) + d(v_{\mu} - u_{\mu}^{n}, p_{\mu}^{n}) \\ + \theta(\nabla u_{\mu}^{n}, \nabla(v_{\mu} - u_{\mu}^{n})) + j(v_{\tau\mu}) - j(u_{\tau\mu}^{n}) \\ \geq (f, v_{\mu} - u_{\mu}^{n}) + \theta(\nabla \Pi_{\mu}u_{\mu}^{n-1}, \nabla(v_{\mu} - u_{\mu}^{n})), \quad \forall v_{\mu} \in V_{\mu}, \\ -d(u_{\mu}^{n}, q_{\mu}) = 0, \quad \forall q_{\mu} \in Q_{\mu} \end{cases}$$
(3.3)

for $n = 1, 2, \dots$, and $u^0_{\mu} = 0$. Next we give the stability of one-level subgrid method (3.3).

Theorem 2. The solution u^n_{μ} defined by one-level subgrid stabilization method (3.3) admits

$$|u_{\mu}^{n}|_{1} \leq \frac{\kappa}{\nu} (\|f\| + \|g\|_{L^{2}(\Gamma_{1})}), \quad n \geq 1.$$
(3.4)

Proof. Setting $v_{\mu} = 0$, $q_{\mu} = p_{\mu}^{1}$ in (3.3) when n = 1, and using the fact b(u, v, v) = 0 that is the direct result of (2.1), it yields

$$(\nu+\theta)|u_{\mu}^{1}|_{1}^{2} \leq (f, u_{\mu}^{1}) - j(u_{\tau\mu}^{1}) \leq \kappa(\|f\| + \|g\|_{L^{2}(\Gamma_{1})})|u_{\mu}^{1}|_{1},$$

then, we get

$$|u_{\mu}^{1}|_{1} \leq \frac{\kappa}{(\nu+\theta)}(||f|| + ||g||_{L^{2}(\Gamma_{1})}).$$

Setting $v_{\mu} = 0$, $q_{\mu} = p_{\mu}^{n}$ in (3.3), using the

$$\begin{aligned} (\nu+\theta)|u_{\mu}^{n}|_{1} &\leq \kappa(\|f\|+\|g\|_{L^{2}(\Gamma_{1})})+\theta|u_{\mu}^{n-1}|_{1} \\ &\leq \kappa(\|f\|+\|g\|_{L^{2}(\Gamma_{1})})+\frac{\theta}{\nu+\theta}(\kappa(\|f\|+\|g\|_{L^{2}(\Gamma_{1})}+\theta|u_{\mu}^{n-2}|_{1}) \\ &\leq \cdots \leq \frac{\kappa((\nu+\theta)^{n}-\theta^{n})}{\nu(\nu+\theta)^{n-1}}(\|f\|+\|g\|_{L^{2}(\Gamma_{1})}), \end{aligned}$$

so we have

$$|u_{\mu}^{n}|_{1} \leq \frac{\kappa((\nu+\theta)^{n}-\theta^{n})}{\nu(\nu+\theta)^{n}} (\|f\|+\|g\|_{L^{2}(\Gamma_{1})}) \leq \frac{\kappa}{\nu} (\|f\|+\|g\|_{L^{2}(\Gamma_{1})}).$$

In what follows, c denotes a generic constant, possibly different at different occurrences, which may depend on the data f, g, ν , the domain Ω and the continuous solution u, but is independent of the mesh size μ ($\mu = H, h$) and stabilization parameters θ . The next theorem provides the error estimate for the solution produced by one-level subgrid stabilized Oseen iterative method.

Theorem 3. Let $(u,p) \in V \times Q$ and $(u_{\mu}^{n}, p_{\mu}^{n}) \in V_{\mu} \times Q_{\mu}$ be the solutions of (2.3) and (3.3), and let the LBB condition (2.6) hold, then

$$\begin{aligned} |u - u_{\mu}^{n}|_{1} + \|p - p_{\mu}^{n}\|_{0} &\leq c(\inf_{v_{\mu} \in V_{\mu}} |u - v_{\mu}|_{1} + \inf_{q_{\mu} \in Q_{\mu}} \|p - q_{\mu}\| \\ &+ \theta + |u_{\mu}^{n} - u_{\mu}^{n-1}|_{1} + \|u - v_{\mu}\|_{L^{2}(\Gamma_{1})}^{\frac{1}{2}}), \end{aligned}$$
(3.5)

where c > 0 is independent of θ and μ .

Proof. Set $v = u_{\mu}^{n}$ and $v = 2u - v_{\mu}$ in the first equation of (2.3), respectively. We have

$$\begin{aligned} &a(u, u_{\mu}^{n} - u) + b(u, u, u_{\mu}^{n} - u) + d(u_{\mu}^{n} - u, p) + j(u_{\tau\mu}^{n}) - j(u_{\tau}) \geq (f, u_{\mu}^{n} - u), \\ &a(u, u - v_{\mu}) + b(u, u, u - v_{\mu}) + d(u - v_{\mu}, p) + j(2u_{\tau} - v_{\tau\mu}) - j(u_{\tau}) \geq (f, u - v_{\mu}). \end{aligned}$$

Summing of the two aforementioned inequalities, we get

$$a(u, u_{\mu}^{n} - v_{\mu}) + b(u, u, u_{\mu}^{n} - v_{\mu}) + d(u_{\mu}^{n} - v_{\mu}, p) + j(u_{\tau\mu}^{n}) + j(2u_{\tau} - v_{\tau\mu}) - 2j(u_{\tau}) \ge (f, u_{\mu}^{n} - v_{\mu}).$$
(3.6)

Setting $(e^n, \eta^n) = (u - u^n_\mu, p - p^n_\mu)$ and from (2.3), (3.3) and (3.6), we obtain the following relation:

$$\begin{pmatrix} (\nu + \theta)(\nabla e^{n}, \nabla(u_{\mu}^{n} - v_{\mu})) + b(u, u, u_{\mu}^{n} - v_{\mu}) - b(u_{\mu}^{n-1}, u_{\mu}^{n}, u_{\mu}^{n} - v_{\mu}) \\ + d(u_{\mu}^{n} - v_{\mu}, \eta^{n}) + j(v_{\tau\mu}) + j(2u_{\tau} - v_{\tau\mu}) - 2j(u_{\tau}) \\ \geq \theta(\nabla u, \nabla(u_{\mu}^{n} - v_{\mu})) - \theta(\nabla \Pi_{\mu}u_{\mu}^{n-1}, \nabla(u_{\mu}^{n} - v_{\mu})), \forall v_{\mu} \in V_{\mu}, \\ d(e^{n}, q_{\mu}) = 0, \quad \forall q_{\mu} \in Q_{\mu}. \end{cases}$$

Denote the u^{I}, p^{I} as the projections onto space V_{μ}, Q_{μ} , respectively. Then, we get

$$\begin{split} &(\nu+\theta)|u^{I}-u_{\mu}^{n}|_{1}^{2}=(\nu+\theta)(\nabla(u^{I}-u_{\mu}^{n}),\nabla(u^{I}-u_{\mu}^{n}))\\ &=(\nu+\theta)(\nabla(u^{I}-u),\nabla(u^{I}-u_{\mu}^{n}))+(\nu+\theta)(\nabla e^{n},\nabla(u^{I}-u_{\mu}^{n}))\\ &\leq(\nu+\theta)(\nabla(u^{I}-u),\nabla(u^{I}-u_{\mu}^{n}))+b(u,u,u_{\mu}^{n}-u^{I})\\ &-b(u_{\mu}^{n-1},u_{\mu}^{n},u_{\mu}^{n}-u^{I})+d(u_{\mu}^{n}-u^{I},\eta^{n})+j(u_{\tau\mu}^{I})+j(2u_{\tau}-u_{\tau\mu}^{I})\\ &-2j(u_{\tau})-\theta(\nabla u,\nabla(u_{\mu}^{n}-u^{I}))+\theta(\nabla II_{\mu}u_{\mu}^{n-1},\nabla(u_{\mu}^{n}-u^{I})). \end{split}$$

Taking into account the property of trilinear form (2.2) and the boundedness of u (2.4) and u^n_{μ} (3.4), we obtain

$$\begin{split} b(u, u, u_{\mu}^{n} - u^{I}) &- b(u_{\mu}^{n-1}, u_{\mu}^{n}, u_{\mu}^{n} - u^{I}) \\ &= b(e^{n}, u, u_{\mu}^{n} - u^{I}) + b(u_{\mu}^{n-1}, e^{n}, u_{\mu}^{n} - u^{I}) + b(u_{\mu}^{n} - u_{\mu}^{n-1}, u, u_{\mu}^{n} - u^{I}) \\ &\leq c(|e^{n}|_{1} + |u_{\mu}^{n} - u_{\mu}^{n-1}|_{1})|u_{\mu}^{n} - u^{I}|_{1}. \end{split}$$

For the stabilization term, considering the (3.1) we have

$$\theta(\nabla \Pi_{\mu} u_{\mu}^{n-1}, \nabla(u_{\mu}^n - u^I)) - \theta(\nabla u, \nabla(u_{\mu}^n - u^I)) \le c\theta|(u_{\mu}^n - u^I)|_1.$$

In addition, we have

$$\begin{aligned} d(u_{\mu}^{n} - u^{I}, \eta^{n}) &= d(u_{\mu}^{n} - u^{I}, p - p^{I}) + d(u - u^{I}, p^{I} - p_{\mu}^{n}) \\ &\leq c(|u_{\mu}^{n} - u^{I}|_{1} \|p - p^{I}\| + |u - u^{I}|_{1} \|p^{I} - p_{\mu}^{n}\|). \end{aligned}$$

Then, considering

$$|j(u_{\tau\mu}^{I}) + j(2u_{\tau} - u_{\tau\mu}^{I}) - 2j(u_{\tau})| \le c ||u - u^{I}||_{L^{2}(\Gamma_{1})},$$

we can easily get

$$\begin{aligned} (\nu+\theta)|u^{I} - u^{n}_{\mu}|_{1}^{2} &\leq c \Big((|u-u^{I}|_{1} + ||p-p^{I}|| + |e^{n}|_{1}| + |u^{n}_{\mu} - u^{n-1}_{\mu}|_{1}) \\ &\times |u^{I} - u^{n}_{\mu}|_{1} + ||u-u^{I}||_{L^{2}(\Gamma_{1})} + \theta |(u^{n}_{\mu} - u^{I})|_{1} + |u-u^{I}|_{1} ||p^{I} - p^{n}_{\mu}|| \Big). \end{aligned}$$
(3.7)

Let \tilde{V}_{μ} be the finite element subset of V_0 . Set $v = u + w_{\mu}$ in the first equation of (2.3), where $w_{\mu} \in \tilde{V}_{\mu}$, which yields

$$a(u, w_{\mu}) + b(u, u, w_{\mu}) + d(w_{\mu}, p) \ge (f, w_{\mu}),$$

since $j(u + w_{\mu}) = j(u)$. Again setting $v = u - w_{\mu}$ yields

$$a(u, w_{\mu}) + b(u, u, w_{\mu}) + d(w_{\mu}, p) \le (f, w_{\mu}),$$

then we conclude

$$a(u, w_{\mu}) + b(u, u, w_{\mu}) + d(w_{\mu}, p) = (f, w_{\mu}).$$

Similarly, from the first equation of (3.3), we can obtain

$$(\nu+\theta)(\nabla u_{\mu}^{n},\nabla w_{\mu})+b(u_{\mu}^{n-1},u_{\mu}^{n},w_{\mu})+d(w_{\mu},p_{\mu}^{n})=(f,w_{\mu})+\theta(\nabla\Pi_{\mu}u_{\mu}^{n-1},\nabla w_{\mu}).$$

Therefore, we get

$$\begin{aligned} (\nu+\theta)(\nabla e^n, \nabla w_\mu) + b(u, u, w_\mu) - b(u_\mu^{n-1}, u_\mu^n, w_\mu) + d(w_\mu, \eta_\mu^n) \\ &= \theta(\nabla u, \nabla w_h) - \theta(\nabla \Pi_\mu u_\mu^{n-1}, \nabla w_\mu). \end{aligned}$$

Taking into account the establishment of LBB condition (2.6) and inequality (2.2), we get the following inequalities:

$$\begin{split} \|p^{I} - p_{\mu}^{n}\| &\leq \frac{1}{\beta_{0}} \sup_{w_{\mu} \in \tilde{V}_{\mu}} \frac{|d(w_{\mu}, p^{I} - p_{\mu}^{n})|}{|w_{\mu}|_{1}} = \frac{1}{\beta_{0}} \sup_{w_{\mu} \in \tilde{V}_{\mu}} \frac{|d(w_{\mu}, p^{I} - p) + d(w_{\mu}, \eta^{n})|}{|w_{\mu}|_{1}} \\ &= \frac{1}{\beta_{0}} \sup_{w_{\mu} \in \tilde{V}_{\mu}} \frac{|d(w_{\mu}, p^{I} - p) - (\nu + \theta)(\nabla e^{n}, \nabla w_{\mu}) + J|}{|w_{\mu}|_{1}} \\ &\leq \frac{c}{\beta_{0}} (\|p - p^{I}\| + (\nu + \theta)|e^{n}|_{1} + |u_{\mu}^{n} - u_{\mu}^{n-1}|_{1} + \theta), \end{split}$$
(3.8)

where $J = b(u_{\mu}^{n-1}, u_{\mu}^{n}, w_{\mu}) - b(u, u, w_{h}) + \theta(\nabla u, \nabla w_{\mu}) - \theta(\nabla \Pi_{\mu} u_{\mu}^{n-1}, \nabla w_{h}).$

Taking (3.8) into (3.7) gives

$$\begin{split} \nu |u^{I} - u^{n}_{\mu}|_{1}^{2} &\leq c \Big((|u - u^{I}|_{1} + ||p - p^{I}|| + |e^{n}|_{1}| + |u^{n}_{\mu} - u^{n-1}_{\mu}|_{1}) |u^{I} - u^{n}_{\mu}|_{1} \\ &+ ||u - u^{I}||_{L^{2}(\Gamma_{1})} + \theta |(u^{n}_{\mu} - u^{I})|_{1} + |u - u^{I}|_{1} ((\nu + \theta)|e^{n}|_{1} \\ &+ |u^{n}_{\mu} - u^{n-1}_{\mu}|_{1} + \theta) \Big) - \theta |u^{I} - u^{n}_{\mu}|_{1}^{2}. \end{split}$$

Then we estimate the right-hand side using the triangle and Young's inequalities:

$$\begin{split} (|u-u^{I}|_{1}+||p-p^{I}||)|u^{I}-u_{\mu}^{n}|_{1} &\leq c(|u-u^{I}|_{1}^{2}+||p-p^{I}||^{2})+\frac{\nu}{10}|u^{I}-u_{\mu}^{n}|_{1}^{2},\\ \theta|(u_{\mu}^{n}-u^{I})|_{1}+\theta|u-u^{I}|_{1}-\theta|u^{I}-u_{\mu}^{n}|_{1}^{2} &\leq c(|u-u^{I}|_{1}^{2}+\theta^{2}+|u^{I}-u_{\mu}^{n}|_{1}^{2})\\ &+\frac{\nu}{10}|u^{I}-u_{\mu}^{n}|_{1}^{2},\\ |u_{\mu}^{n}-u_{\mu}^{n-1}|_{1}(|u_{\mu}^{n}-u^{I}|_{1}+|u-u^{I}|_{1}) &\leq c(|u_{\mu}^{n}-u_{\mu}^{n-1}|_{1}^{2}+|u-u^{I}|_{1}^{2})\\ &+\frac{\nu}{10}|u^{I}-u_{\mu}^{n}|_{1}^{2},\\ |e^{n}|_{1}(|u_{\mu}^{n}-u^{I}|_{1}+|u-u^{I}|_{1}) &\leq c|u-u^{I}|_{1}^{2}+\frac{\nu}{10}|u^{I}-u_{\mu}^{n}|_{1}^{2},\\ \theta|e^{n}|_{1}|u-u^{I}|_{1} &\leq c\theta^{2}|u-u^{I}|_{1}^{2}+\frac{\nu}{10}|u^{I}-u_{\mu}^{n}|_{1}^{2}. \end{split}$$

At last, using the inequality $|u - u_{\mu}^{n}|_{1} \leq |u - u^{I}|_{1} + |u^{I} - u_{\mu}^{n}|_{1}$ and omitting the high-order term, we get the error estimate for velocity

$$|u-u_{\mu}^{n}|_{1} \leq c \Big(\inf_{v_{\mu}\in V_{\mu}} |u-v_{\mu}|_{1} + \inf_{q_{\mu}\in Q_{\mu}} ||p-q_{\mu}|| + ||u-v_{\mu}||_{L^{2}(\Gamma_{1})}^{\frac{1}{2}} + |u_{\mu}^{n}-u_{\mu}^{n-1}|_{1} + \theta\Big).$$

For pressure term, it is easy to get the following formula when we take into account the inequality $||p - p_{\mu}^{n}|| \le ||p - p^{I}|| + ||p^{I} - p_{\mu}^{n}||$ and (3.8)

$$\|p - p_{\mu}^{n}\| \le c \Big(\|p - p^{I}\| + |u - u_{\mu}^{n}|_{1} + |u_{\mu}^{n} - u_{\mu}^{n-1}|_{1} + \theta\Big),$$

which concludes the proof of Theorem 3. \Box

From the Theorem 3, we can see that one-level subgrid method can get optimal solutions if the stabilization parameter θ is small enough and the iteration number n tends to infinity. Of course, the stability parameters θ can not be taken to be too small. Otherwise, it will not have a stabilization effect. In fact, we can choose $\theta = \mathcal{O}(\mu)$ to get optimal solutions. As for the Oseen iteration error, we only need to impose a certain stop condition to control the iteration number n. From numerical examples in Section 5, we can see that the one-level subgrid stabilized method solves the high Reynolds number problems very well. But at the same time, we also see that the computing time increases rapidly when mesh grid μ tends to zero. In Section 4, we try to improve computational efficiency while maintaining the same level of accuracy.

4 Two-level subgrid stabilization method

In order to improve computational efficiency, we combine two-grid discretization strategy with the subgrid stabilized Oseen iterative method. We develop our two-level subgrid stabilized Oseen iterative method as follows:

1. Find a coarse grid iterative solution $(u_H^m, p_H^m) \in V_H \times Q_H$ such that

$$\begin{cases} a(u_{H}^{n}, v_{H} - u_{H}^{n}) + b(u_{H}^{n-1}, u_{H}^{n}, v_{H} - u_{H}^{n}) + d(v_{H} - u_{H}^{n}, p_{H}^{n}) \\ + j(v_{\tau H}) - j(u_{\tau H}^{n}) + \theta(\nabla u_{H}^{n}, \nabla(v_{H} - u_{H}^{n})) \\ \ge (f, v_{H} - u_{H}^{n}) + \theta(\nabla \Pi_{H} u_{H}^{n-1}, \nabla(v_{H} - u_{H}^{n})), \forall v_{H} \in V_{H}, \\ - d(u_{H}^{n}, q_{H}) = 0, \quad \forall q_{H} \in Q_{H} \end{cases}$$

for $n = 1, 2, \cdots, m$, and $u_H^0 = 0$.

2. Find a find grid solution $(u^h, p^h) \in V_h \times Q_h$ such that

$$\begin{cases} a(u^{h}, v_{h} - u^{h}) + b(u^{h}, u^{m}_{H}, v_{h} - u^{h}) + b(u^{m}_{H}, u^{h}, v_{h} - u^{h}) + j(v_{\tau h}) \\ + d(v_{h} - u^{h}, p^{h}) - j(u^{h}_{\tau}) \\ \ge (f, v_{h} - u^{h}) + b(u^{m}_{H}, u^{m}_{H}, v_{h} - u^{h}), \ \forall v_{h} \in V_{h}, \\ - d(u^{h}, q_{h}) = 0, \quad \forall q_{h} \in Q_{h}. \end{cases}$$

$$(4.1)$$

Stabilization measures are only used for the coarse grid in the first step, while the fine grid linear problem is a standard one-step Newton linearization. The second step can also be based on Oseen iteration. But Newton's method is more suitable as we have had a relatively accurate solution. The next Theorem provides the error estimate of the solution produced by the two-level subgrid stabilized Oseen iterative method.

Theorem 4. Let $(u,p) \in V \times Q$ and $(u^h, p^h) \in V_h \times Q_h$ be the solutions of (2.3) and (4.1), and let the LBB condition (2.6) hold, then

$$|u - u^{h}|_{1} + ||p - p^{h}||_{0} \leq c(\inf_{v_{h} \in V_{h}} ||u - v_{h}|_{1} + \inf_{q_{h} \in Q_{h}} ||p - q_{h}|| + |u - u_{H}^{m}|_{1}^{2} + ||u - v_{h}||_{L^{2}(\Gamma_{1})}^{\frac{1}{2}}),$$

$$(4.2)$$

where c > 0 is independent of H, h and θ .

Proof. Set $v_{\mu} = v_h$ and $u_{\mu}^n = u^h$ in (3.6), added by (4.1), we obtain

$$\begin{cases} a(e^{h}, u^{h} - v_{h}) + b(u, u, u^{h} - v_{h}) - b(u_{H}^{m}, u^{h}, u^{h} - v_{h}) + j(v_{\tau h}) \\ -2j(u_{\tau}) - b(u^{h}, u_{H}^{m}, u^{h} - v_{h}) + b(u_{H}^{m}, u_{H}^{m}, u^{h} - v_{h}) \\ +d(u^{h} - v_{h}, \eta^{h}) + j(2u_{\tau} - v_{\tau h}) \ge 0, \forall v_{h} \in V_{h}, \\ -d(e^{h}, q^{h}) = 0, \ \forall q_{h} \in Q_{h}, \end{cases}$$

where we set $(e^{h}, \eta^{h}) = (u - u^{h}, p - p^{h}).$

Denote the u_h^I, p_h^I as the projections onto space V_h, Q_h , respectively. Then we have

$$\begin{split} \nu |u_h^I - u^h|_1^2 &= a(u_h^I - u^h, u_h^I - u^h) = a(u_h^I - u, u_h^I - u^h) + a(e^h, u_h^I - u^h) \\ &\leq a(u_h^I - u, u_h^I - u^h) + b(e^h, u_H^m, u^h - u_h^I) + b(u_H^m, e^h, u^h - u_h^I) \\ &- 2j(u_{\tau}) + b(u - u_H^m, u - u_H^m, u^h - u_h^I) + d(u^h - u_h^I, \eta^h) \\ &+ j(u_{\tau h}^I) + j(2u_{\tau} - u_{\tau h}^I). \end{split}$$

Similar to the proof of Theorem 3, we can get

$$\nu |u_{h}^{I} - u^{h}|_{1}^{2} \leq c \Big((|u - u_{h}^{I}|_{1} + ||p - p_{h}^{I}|| + |e^{h}|_{1} + |u - u_{H}^{m}|_{1}^{2} \\ + ||p_{h}^{I} - p^{h}||) |u_{h}^{I} - u^{h}|_{1} + ||u - u_{h}^{I}||_{L^{2}(\Gamma_{1})} \Big),$$

$$(4.3)$$

$$\|p_h^I - p^h\| \le \frac{c}{\beta_0} (\|p - p_h^I\| + |e^h|_1 + |u - u_H^m|_1),$$
(4.4)

where we use the LBB condition (2.6). Considering the inequality $|e^h|_1 \leq |u - u_h^I|_1 + |u_h^I - u^h|_1$, taking (4.4) into (4.3) gives

$$|u - u^{h}|_{1} \leq c(\inf_{v_{h} \in V_{h}} |u - v_{h}|_{1} + \inf_{q_{h} \in Q_{h}} ||p - q_{h}|| + |u - u_{H}^{m}|_{1}^{2} + ||u - v_{h}||_{L^{2}(\Gamma_{1})}^{\frac{1}{2}}).$$

For pressure terms, we can easily get the conclusion by using the triangle inequality $|\eta^h|_1 \leq |p - p_h^I|_1 + |p_h^I - p^h|_1$ and the formula (4.4). \Box

A direct consequence of Theorem 4 is that

$$\|u - u^{h}\|_{1} + \|p - p^{h}\|_{0} \le c(h + H^{2} + \theta^{2} + \|u - v_{h}\|_{L^{2}(\Gamma_{1})}^{\frac{1}{2}} + \|u_{H}^{m} - u_{H}^{m-1}\|_{1}^{2}).$$
(4.5)

This follows by inserting the estimate (3.5) for the coarse grid solution and the approximation assumption (2.5) of the finite element spaces into the right-hand of estimate (4.2). The last term related to the Oseen iterations on the coarse grid indicates the influence of the nonlinear term. It shows that the nonlinear solver should be taken to be small enough to obtain a good approximate solution. Moreover, (4.5) leads to the typical choices of parameters:

$$H = \mathcal{O}(h^{1/2}), \quad \theta = \mathcal{O}(H),$$

which ensures the optimal order of the solution.

5 Numerical result

In this section, we present some numerical tests for the one-level and twolevel subgrid stabilized Oseen iterative methods for Navier-Stokes equations with nonlinear slip boundary conditions. We use the Uzawa iteration algorithm introduced by [4, 17] to solve this variational inequality problem, which is equivalent to the following variational equations:

$$\begin{cases} a(u,v) + b(u,u,v) + d(v,p) + \int_{\Gamma_1} \lambda g v_\tau = (f,v), \forall v \in V, \\ -d(u,q) = 0, \forall q \in Q, \\ \lambda u_\tau = |u_\tau|, \text{a.e.on } \Gamma_1, \end{cases}$$
(5.1)

where $\lambda \in \Lambda = \{\gamma \in L^2(\Gamma_1) | \gamma(x) | \leq 1 \text{ a.e.on } \Gamma_1 = \}$. Then the Uzawa can be read as follows: First, if $\lambda^0 \in \Lambda$, then λ^n is known. Second, we compute (u^n, p^n) and λ^{n+1} by

$$\begin{cases} a(u^n, v) + b(u^n, u^n, v) + d(v, p^n) = (f, v) - \int_{\Gamma_1} \lambda^n g v_\tau, \forall v \in V, \\ -d(u^n, q) = 0, \forall q \in Q, \end{cases}$$

and

$$\lambda^{n+1} = P_A(\lambda^n + \rho g u_\tau^n),$$

where ρ is a position parameter, P_{Λ} is the projection operator from $L^{2}(\Gamma_{1})$ to Λ , which is defined by

$$P_A(\gamma) = \sup(-1, \inf(1, \gamma)), \quad \forall \gamma \in L^2(\Gamma_1).$$

The meshes which consist of triangular elements and the $P_2 - P_1$ finite element pair are used for discretization. In all experiments, the projection $\Pi_{\mu}u_{\mu}^{n-1}(\mu = H, h)$ is computed by solving Laplace equations with piecewise linear finite element functions. The iterative tolerance for Oseen iterations is 10^{-6} . The maximum number of Oseen iterations is 5000. When the number of iterations exceeds 5000, we declare that the method is not convergent.




Figure 1. Domain Ω .

We first consider a simple problem with known analytical solutions. Let $\Omega = (0,1) \times (0,1), \Gamma_1 = S_1 \bigcup S_2$ (see Figure 1) and exact solution (u,p) of Navier-Stokes equations (5.1) be

$$u(x,y) = (-x^2y(x-1)(3y-2), xy^2(y-1)(3x-2)),$$

$$p(x,y) = (2x-1)(2y-1).$$

Then the body force f is given by (1.1). By simple calculation we can know that

$$\sigma_{\tau} = 4\nu y^2 (1-y)$$
 on S_1 , $\sigma_{\tau} = 4\nu x^2 (1-x)$ on S_2 .

Then the position function g can be chosen by $g = \sigma_{\tau}$. Let the initial value $\lambda^0 = 1$ and the parameter $\rho = \nu$.

First, we investigate the effect of stabilization parameter θ on the errors of one-level subgrid method. For the case 1, we fix H = 1/64, $\nu = 0.05$ and take

parameter θ for five different values. For the case 2, we fix H = 1/64, $\nu = 0.005$ and take parameter θ for six different values. m is the Oseen iterations count satisfying the stopping condition. Table 1 shows errors and numbers of Oseen iterations, from which we can see that the error and number become smaller when the parameter θ gets smaller. This means in order to improve the accuracy and save time, the parameter values should be taken small. On the other hand, we know that the parameters can't be very small because of the instability of the high Reynolds number problems. Therefore, combining these two cases, we intend to take the value of the parameter as 0.01H in the following examples.

θ	$\frac{ u\!-\!u_h^m _1}{ u _1}$	$\frac{\ p\!-\!p_h^m\ _1}{\ p\ }$	m
case 1: $\nu = 0.05$			
Н	0.01113313	0.00019744	10
0.5H	0.00910431	0.000188015	8
0.1H	0.00829045	0.000183113	5
0.05H	0.00830550	0.000182733	5
0.01H	0.00834321	0.000182473	5
case 2: $\nu = 0.005$			
Н	0.02739058	0.000135907	40
0.5H	0.02237010	0.000132206	25
0.1H	0.01139202	0.000130091	11
0.05H	0.00949560	0.000129946	10
0.01H	0.00881330	0.000129873	8
0.005H	0.00884174	0.000129868	8

 Table 1. Errors and numbers of Oseen iterations by one-level subgrid stabilized method with different stabilized parameters.

Next we show the errors of one-level subgrid stabilized Oseen iterative method with mesh size $h = 1/49, 1/64, \ldots, 1/144$ and $\theta = 0.01h$ in Table 2, from which we can see the convergence rates are consistent with the estimate (3.5). Table 3 shows the errors of the two-level subgrid stabilized Oseen iterative method, where the fine mesh size is set as $h = 1/49, 1/64, \ldots, 1/144$, corresponding H satisfying $H = h^{1/2}$ and the stabilization parameter is set as $\theta = 0.01H$. Comparing Table 2 and Table 3, we find that two-level subgrid stabilized method takes much less computational time while accuracies of the two methods are comparable to each other.

Then we study the necessity of the stabilization in our two-level method for high Reynolds number problems. We set $\nu = 0.01, \theta = 0.0005, H = 1/16, h =$ 1/256 and $\theta = 0.02h$, and then we use our two-level subgrid stabilization method and the standard two-level method based on Newton iteration to solve the problem. The experimental results show that our two-level stabilization method works well, but the standard two-level method can not obtain the solution of equations since no convergence solution is obtained on the coarse grid. Figure 2 shows the computed streamlines and pressure contours, which

h	$rac{ u-u_h^m _1}{ u _1}$	Order	$\frac{\ p - p_h^m\ _1}{\ p\ }$	Order	m	$\mathrm{CPU}(\mathrm{s})$
case 1: $\nu = 0.05$						
1/49	0.01092123	-	0.00027757	-	5	3.042
1/64	0.00834321	1.008	0.00018247	1.571	5	5.464
1/81	0.00658538	1.004	0.00012978	1.446	5	9.018
1/100	0.00533142	1.002	0.00009783	1.341	5	14.588
1/121	0.00440497	1.001	0.00007697	1.258	5	24.680
1/144	0.00370089	1.001	0.00006253	1.194	5	40.097
case 2: $\nu = 0.005$	5					
1/49	0.01220851	-	0.00022110	-	8	5.065
1/64	0.00881328	1.220	0.00012987	1.992	8	8.880
1/81	0.00676950	1.120	0.00008132	1.987	8	13.936
1/100	0.00540640	1.067	0.00005357	1.980	8	23.169
1/121	0.00443535	1.038	0.00003680	1.971	8	37.105
1/144	0.00371218	1.023	0.00002616	1.959	8	61.452

Table 2. Errors of one-level subgrid stabilized Oseen iterative method with $\theta = 0.01h$.

confirms the necessity of subgrid stabilization.

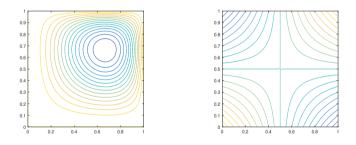


Figure 2. Computed streamlines(left) and pressure contours(right) for analytical solution with $\theta = 0.0005$ by our two-level subgrid stabilized method.

Second, we consider the 2D lid-driven cavity flow problem which is defined in the unit square with nonlinear slip boundary conditions only in the boundary $\{0 < x < 1, y = 1\}$. This is also investigated in [20]. The Reynolds number for this problem can be defined as $Re = UL/\nu$, where U is a characteristic velocity and L is a characteristic length. We need to know the position function g in this problem. Therefore, we consider the lid-driven cavity flow on a unit square with no-slip conditions only in the boundary $\{0 < x < 1, y = 1\}$ imposing the velocity u = (1, 0). We solve this problem on the fairly finer mesh(h = 1/257)to get a solution as the exact solution and we get $g = \sigma_{\tau}$. Then, the nonlinear slip conditions $g = \sigma_{\tau}$ is imposed on the top one while zero Dirichlet condition is imposed on the rest of boundary.

We compute approximate solutions for the cases at Re=1000, 5000 and

Н	h	$rac{ u-u^{h} _{1}}{ u _{1}}$	Order	$\frac{\ p\!-\!p^h\ _1}{\ p\ }$	Order	m	CPU
case 1: $\nu = 0.05$							
1/7	1/49	0.01094947	-	0.00028207	-	5	1.260
1/8	1/64	0.00835940	1.011	0.00018529	1.573	5	1.883
1/9	1/81	0.00659541	1.006	0.00013161	1.452	5	3.071
1/10	1/100	0.005338013	1.004	0.00009906	1.348	5	4.233
1/11	1/121	0.00440949	1.0024	0.00007783	1.265	5	6.534
1/12	1/144	0.00370411	1.0014	0.00006313	1.202	5	9.827
case 2: $\nu = 0.005$							
1/7	1/49	0.01436030	-	0.00023594	-	11	1.417
1/8	1/64	0.00958131	1.515	0.00013586	2.067	10	2.138
1/9	1/81	0.00709544	1.275	0.00008416	2.0330	10	3.003
1/10	1/100	0.00556879	1.150	0.00005513	2.0070	10	4.475
1/11	1/121	0.00452638	1.087	0.00003774	1.9880	10	6.593
1/12	1/144	0.00376844	1.053	0.00002679	1.970	10	10.140

Table 3. Errors of two-level subgrid stabilized Oseen iterative method with $\theta = 0.01H$.

 Table 4.
 Numbers of Oseen iterations by one-level subgrid stabilized method for lid-driven cavity flow with different stabilized parameter.

	Н	$0.5 \mathrm{H}$	$0.1 \mathrm{H}$	$0.05 \mathrm{H}$	0.02H	0.01H
Re = 1000 Re = 5000 Re = 10000	$202 \\ 901 \\ 2819$	$115 \\ 481 \\ 1200$	$40 \\ 129 \\ 299$	32 86	31 - -	36 - -

10000 for the lid-driven cavity flow. Table 4 shows the numbers of Oseen iterations by one-level subgrid stabilized method with H = 1/64, $\theta = H, 0.5H, \ldots$, 0.01H. We can see from Table 4 at Re=1000, the iterative method converges for all values of stabilized parameter, while at Re=5000 and Re=10000, the method fails to converge for small values. Figures 3–5 depict the numerical streamlines and pressure contours computed by the two-level subgrid stabilized method with H = 1/64, h = 1/128 and $\theta = 0.1H$. For this problem, we also tested two other larger Reynolds numbers, Re=30000 and Re=50000. Here, we calculate $g = \sigma_{\tau}$ at grid h = 1/513. As mentioned above, the small size of the coarse mesh will lead to non convergence, so we still choose H = 1/64. Figure 6 shows the numerical result with h = 1/256 and $\theta = 0.08H$. We find that with the increase of Reynolds number, in order to ensure the convergence of the algorithm, it will be more difficult to find a suitable value of θ .

As mentioned in [9], the Navier-Stokes equations with nonlinear slip boundary conditions can simulate the blood flow of patients with arteriosclerosis. So in the last example, we simulate a simplified blood flow problem of this type. It should be noted that the parameters we set for the convenience of calcula-

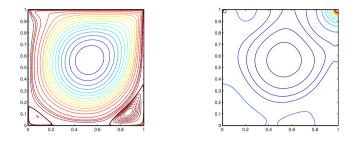


Figure 3. Computed streamlines(left) and pressure contours(right) for lid-driven cavity flow at Re=1000.

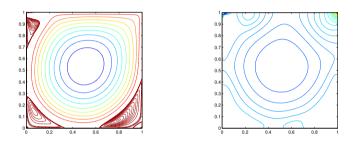


Figure 4. Computed streamlines(left) and pressure contours(right) for lid-driven cavity flow at Re=5000.

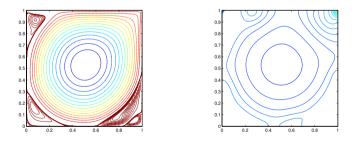


Figure 5. Computed streamlines (left) and pressure contours (right) for lid-driven cavity flow at Re=10000.

tion are still somewhat different from the real blood flow parameters, but they can basically explain some facts. We first introduce Dirichlet boundaries with parabolic shape normal to the fixed boundary, which is given by

$$m(s) = \bar{m}(1 - (\frac{2s}{l})^2), \quad s \in [-\frac{l}{2}, \frac{l}{2}],$$

where l is the length of the boundary part where the flow velocity is presented

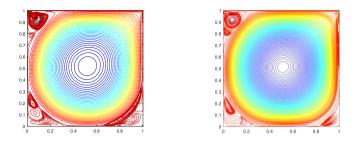


Figure 6. Computed streamlines for lid-driven cavity flow at Re=30000(left),Re=50000(right).

and \bar{m} is the magnitude of the flow velocity at the centre of this boundary part. The detailed boundary conditions and regional distribution are shown in Figure 7 which in our example represents a bifurcated blood vessel. The inlet

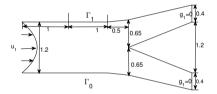


Figure 7. Domain Ω of the blood flow.

is set to Dirichlet boundary conditions with the maximum flow velocity $\bar{m} = 1$ and the length l = 1.2, and the outlet is set to open boundary, i.e. $g_1 = 0$, where $g_1 = (\nu \nabla u - pI) \cdot n$. A part of the top of the blood vessel is set to nonlinear slip boundary conditions, and the remaining boundary is set to zero Dirichlet condition.

Like the previous example, we also need to know the position function g. Similarly, we also calculate a problem on a relatively finer grid mesh(h = 1/200) with no-slip conditions to obtain a solution as the exact solution and obtain $g = \sigma_{\tau}$. We compute approximate solutions for the cases at $\nu = 0.1$ and $\nu = 0.001$ for the blood flow with H = 1/64, h = 1/128 and $\theta = 0.1H$. The influence of the stable term is hardly reflected when $\nu = 0.1$. In the two-level algorithm, regardless of whether there is a stable term, the number of Oseen iterations on the coarse mesh is m = 6. But for the case of $\nu = 0.001$, stabilization is necessary. If there is no stabilizing term, then the method will not converge on the coarse mesh, which will lead to the failure of calculation. When we add stabilizing term and set $\theta = 0.1H$, the number of Oseen iterations on the coarse mesh is m = 99. Figures 8–9 depict the numerical streamlines and pressure contours computed by the two-level subgrid stabilized method.

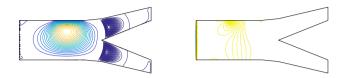


Figure 8. Computed streamlines (left) and pressure contours (right) for blood flow at $\nu = 0.1$.

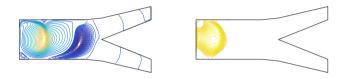


Figure 9. Computed streamlines (left) and pressure contours (right) for blood flow at $\nu=0.001$

6 Conclusions

In this paper, we propose a two-level subgrid stabilized method for Navier-Stokes equations with nonlinear slip boundary conditions and high Reynolds number. In this way, we use an elliptic projection to stabilize problems only on the coarse grid. Stability and error estimates of the method were analyzed. Numerical results verified the theoretical results and demonstrated the efficiency of the method. We will go on working on the highly efficient methods of numerical solutions to Navier-Stokes equations.

Acknowledgements

This research was supported by Zhejiang University City College Scientific Research Foundation (JZD17001). The authors would like to thank the editor and referees for their valuable comments and suggestions that help us to improve this paper.

References

- [1] R.A. Adams. Sobolev Spaces. New York, Academic Press, 1975.
- M. Benzi, G.H. Golub and J. Liesen. Numerical solution of saddle point problems. Acta Numer., 14:1–137, 2005. https://doi.org/10.1017/S0962492904000212.
- [3] G.F. Carey and R. Krishnan. Penalty approximation of Stokes flow. Comput. Meth. Appl. Mech. Eng., 35(2):169–206, 1982. https://doi.org/10.1016/0045-7825(82)90133-5.
- [4] X.X. Dai, P.P. Tang and M.H. Wu. Analysis of an iterative penalty method for Navier-Stokes equations with nonlinear slip boundary conditions. *Int. J. Numer. Methods Fluids*, **72**:403–413, 2013. https://doi.org/10.1002/fld.3742.
- [5] J. Djoko and J. Koko. Numerical methods for the Stokes and Navier-Stokes equations driven by threshold slip bundary conditons. *Comput. Meth. Appl. Mech. Eng.*, **305**:936–958, 2016. https://doi.org/10.1016/j.cma.2016.03.026.
- [6] H.C. Elman, D.J. Silvester and A.J. Wathen. Performance and analysis of saddle point preconditioners for the discrete steady-state Navier-Stokes equations. *Numer. Math.*, **90**:641–664, 2002. https://doi.org/10.1007/s002110100300.
- [7] E. Erturk, T. Corke and C. Gokcol. Numerical solutions of 2-d steady incompressible driven cavity flow at high Reynolds numbers. *Int.J.Numer. Methods Fluids*, 48:747–774, 2005. https://doi.org/10.1002/fld.953.
- [8] H. Fujita. Flow Problems with Unilateral Boundary Conditions. Lecons, Collge de France, 1993.
- [9] H. Fujita. A mathematical analysis of motions of viscous incompressible fluid under leak or slip boundary conditions. *RIMS Kōkyūroku 888*, pp. 199–216, 1994.
- [10] H. Fujita. Non-stationary Stokes flows under leak boundary conditions of friction type. J. Comput. Math., 19:1–8, 2001.
- [11] J.L. Guermod, P. Minev and J. Shen. An overview of projection methods for incompressible flows. *Comput. Meth. Appl. Mech. Eng.*, **195**(44–47):6011–6045, 2006. https://doi.org/10.1016/j.cma.2005.10.010.
- [12] F.F. Jing, W.M. Han, W.J. Yan and F. Wang. Discontinuous Galerkin methods for a stationary Navier-Stokes problem with a nonlinear slip boundary condition of friction type. J. Sci. Comput., 76:888–912, 2018. https://doi.org/10.1007/s10915-018-0644-7.
- [13] F.F. Jing, J. Li, X. Chen and Z.H. Zhang. Numerical analysis of a characteristic stabilized finite element method for the time-dependent Navier-Stokes equations with nonlinear slip boundary conditions. J. Comput. Appl. Math., 320:43–60, 2017. https://doi.org/10.1016/j.cam.2017.01.012.
- [14] N. Kechkar and D. Silvester. Analysis of locally stabilized mixed finite element methods for the Stokes problem. Math. Comput., 58:1–10, 1992. https://doi.org/10.1090/S0025-5718-1992-1106973-X.
- [15] W. Layton. A connection between subgrid-scale eddy viscosity and mixed methods. Appl. Math. Comput., 133(1):147–157, 2002. https://doi.org/10.1016/S0096-3003(01)00228-4.
- [16] W. Layton and L. Tobiska. A two-level method with backtracking for the Navier-Stokes equations. SIAM J. Numer. Anal., 35(5):2035–2054, 1998. https://doi.org/10.1137/S003614299630230X.

- [17] Y. Li and R. An. Penalty finite element method for Navier-Stokes equations with nonlinear slip boundary conditions. Int. J. Numer. Methods Fluids, 69(3):550– 566, 2012. https://doi.org/10.1002/fld.2574.
- [18] Y. Li and K.T. Li. Uzawa iteration method for Stokes type variational inequality of the second kind. Acta Math. Appl. Sin.-Engl. Ser., 17:303–16, 2011. https://doi.org/10.1007/s10255-011-0063-0.
- [19] H.L. Qiu, R. An, L.Q. Mei and C.F. Xue. Two-step algorithms for the stationary incompressible Navier-Stokes equations with friction boundary conditions. *Appl. Numer. Math.*, **120**:97–114, 2017. https://doi.org/10.1016/j.apnum.2017.05.003.
- [20] H.L. Qiu and L.Q. Mei. Two-level defect-correction stabilized finite element method for Navier-Stokes equations with friction boundary conditions. J. Comput. Appl. Math., 280:80–93, 2015. https://doi.org/10.1016/j.cam.2014.11.045.
- [21] H.L. Qiu, L.Q. Mei, H. Liu and S. Cartwright. A defect-correction stabilized finite element method for Navier-Stokes equations with friction boundary conditions. *Appl. Numer. Math.*, **90**:9–21, 2015. https://doi.org/10.1016/j.apnum.2014.11.009.
- [22] Y.Q. Shang. A two-level subgrid stabilized Oseen iterative method for the steady Navier-Stokes equations. J. Comp. Phys., 233:210–226, 2013. https://doi.org/10.1016/j.jcp.2012.08.024.
- [23] J. Shen. On error estimates of some higher order projection and penaltyprojection methods for Navier-Stokes equations. *Numer. Math.*, **62**:49–73, 1992. https://doi.org/10.1007/BF01396220.
- [24] R. Temam. Navier-Stokes Equations. Theory and Numerical Analysis. North-Holland, Amsterdam, 1984.
- [25] K. Wang. A new defect correction method for the Navier-Stokes equations at high reynolds numbers. Appl. Math. Comput., 216(11):3252–3264, 2010. https://doi.org/10.1016/j.amc.2010.04.050.
- [26] Y. Zhang and Y.N. He. Assessment of subgrid-scale models for incompressible Navier-Stokes equations. J. Comput. Appl. Math., 234(2):593–604, 2010. https://doi.org/10.1016/j.cam.2009.12.051.
- [27] H.B. Zheng, Y.R. Hou, F. Shi and L.N. Song. A finite element variational multiscale method for incompressible flows based on two local gauss integrations. J. Comput. Phys., 228(16):5961–5977, 2009. https://doi.org/10.1016/j.jcp.2009.05.006.
- [28] K.R. Zhou and Y.Q. Shang. Local and parallel finite element algorithms for the Stokes equations with nonlinear slip boundary conditions. Int. J. Comp. Meth., 17(08):1950050, 2020. https://doi.org/10.1142/S0219876219500506.